PRODUCT MONOGRAPH

INCLUDING PATIENT MEDICATION INFORMATION

PrRISPERDAL®

risperidone tartrate oral solution risperidone 1 mg/mL

Janssen Inc. 19 Green Belt Drive Toronto, Ontario M3C 1L9 www.janssen.com/canada

Submission Control No: 241861 All trademarks used under license.

© 2020 Janssen Inc.

Date of Revision: December 17, 2020

RECENT MAJOR LABEL CHANGES

7 WARNINGS AND PRECAUTIONS, Skin

12/2020

TABLE OF CONTENTS

PAR	T I: HEALTH PROFESSIONAL INFORMATION	4
1	INDICATIONS	4
	1.1 Pediatrics	
	1.2 Geriatrics	4
2	CONTRAINDICATIONS	5
3	SERIOUS WARNINGS AND PRECAUTIONS BOX	5
4	DOSAGE AND ADMINISTRATION	5
	4.1 Dosing Considerations	
	4.2 Recommended Dose and Dosage Adjustment	5
	4.3 Administration	
	4.4 Missed Dose	
5	OVERDOSAGE	8
6	DOSAGE FORMS, STRENGTHS, COMPOSITION AND PACKAGING	9
7	WARNINGS AND PRECAUTIONS	9
	7.1 Special Populations	
	7.1.1 Pregnant Women	
	7.1.2 Breast-feeding	
	7.1.3 Pediatrics.7.1.4 Geriatrics.	
•	ADVERSE REACTIONS	
8	8.1 Clinical Trial Adverse Reactions	
	8.2 Abnormal Laboratory Findings: Hematologic, Clinical Chemistry and Other	.19
	Quantitative Data	.28
	8.3 Post-Market Adverse Reactions	.28
9	DRUG INTERACTIONS	.30
	9.1 Overview	.30
	9.2 Drug-Drug Interactions	
	9.3 Drug-Food Interactions	
	9.4 Drug-Herb Interactions	
	9.5 Drug-Laboratory Test Interactions	
	9.6 Drug-Lifestyle Interactions	
10	ACTION AND CLINICAL PHARMACOLOGY	
	10.1 Mechanism of Action	
	10.2 Pharmacokinetics	
11	STORAGE, STABILITY AND DISPOSAL	.37

12	SPECIAL HANDLING INSTRUCTIONS	.37
PAR [®]	II: SCIENTIFIC INFORMATION	.38
13	PHARMACEUTICAL INFORMATION	.38
14	CLINICAL TRIALS	.38
15	MICROBIOLOGY	.41
16	NON-CLINICAL TOXICOLOGY	.41
17	SUPPORTING PRODUCT MONOGRAPHS	.48
PATI	ENT MEDICATION INFORMATION	.49

PART I: HEALTH PROFESSIONAL INFORMATION

1 INDICATIONS

Adults

Schizophrenia

RISPERDAL[®] (risperidone) is indicated for the acute treatment and maintenance treatment of schizophrenia and related psychotic disorders. In controlled clinical trials, RISPERDAL[®] was found to improve both positive and negative symptoms of schizophrenia.

RISPERDAL[®] has been shown to be effective in maintaining clinical improvement during long-term therapy (1 year).

Severe Dementia of the Alzheimer type — Symptomatic management of aggression and psychotic symptoms

RISPERDAL[®] is indicated for the short-term symptomatic management of aggression or psychotic symptoms in patients with severe dementia of the Alzheimer type unresponsive to non-pharmacological approaches and when there is a risk of harm to self or others. Other behavioural disturbances seen in this patient population as well as disease stage remained unaffected by RISPERDAL[®] treatment (see **CLINICAL TRIALS**).

Physicians are advised to assess the risks and benefits of the use of RISPERDAL[®] in elderly patients with dementia of the Alzheimer type, taking into account risk predictors for stroke or existing cardiovascular comorbidities in the individual patient (see **WARNINGS AND PRECAUTIONS, ADVERSE REACTIONS** and **DOSAGE AND ADMINISTRATION**).

Bipolar Disorder — Mania

RISPERDAL[®] is indicated as monotherapy for the acute management of manic episodes associated with Bipolar I disorder.

The efficacy of RISPERDAL[®] in the treatment of acute bipolar mania was established in three 3week, placebo-controlled trials. The safety and effectiveness of RISPERDAL[®] for long-term use, and for prophylactic use in bipolar disorder have not been evaluated. Physicians who elect to use RISPERDAL[®] for extended periods should periodically re-evaluate the long-term risks and benefits of the drug for the individual patient (see **DOSAGE AND ADMINISTRATION**).

1.1 Pediatrics

Pediatrics (<18 years of age): No data available and its use is not recommended. See **WARNINGS AND PRECAUTIONS, Special Populations.**

1.2 Geriatrics

Geriatrics (>65 years of age): See SERIOUS WARNINGS AND PRECAUTIONS BOX and WARNINGS AND PRECAUTIONS, Special Populations.

2 CONTRAINDICATIONS

RISPERDAL[®] is contraindicated in patients who are hypersensitive to risperidone, paliperidone, or to any ingredients in the formulation, or component of the container. For a complete listing of ingredients, see **DOSAGE FORMS, STRENGTHS, COMPOSITION AND PACKAGING**.

3 SERIOUS WARNINGS AND PRECAUTIONS BOX

Serious Warnings and Precautions

Increased Mortality in Elderly Patients with Dementia

Elderly patients with dementia treated with atypical antipsychotic drugs are at an increased risk of death compared to placebo. Analyses of thirteen placebo-controlled trials with various atypical antipsychotics (modal duration of 10 weeks) in these patients showed a mean 1.6-fold increase in the death rate in the drug-treated patients. Although the causes of death were varied, most of the deaths appeared to be either cardiovascular (e.g., heart failure, sudden death) or infectious (e.g., pneumonia) in nature (see WARNINGS AND PRECAUTIONS, Special Populations, Geriatrics, Use in Geriatric Patients with Dementia).

4 DOSAGE AND ADMINISTRATION

4.1 Dosing Considerations

Refer to **Special Populations** for dosing recommendations in the following patients:

- Geriatrics
- Patients prone to hypotension
- Patients with impaired liver function
- Patients with impaired kidney function

4.2 Recommended Dose and Dosage Adjustment

Adults

Schizophrenia and Related Psychotic Disorders

RISPERDAL[®] can be administered on either a o.d. or b.i.d. schedule, generally beginning with 1 to 2 mg per day. The dose should be adjusted gradually over several days based on clinical response to a target dose of 4 to 6 mg per day. Some patients may benefit from lower initial doses and/or a slower adjustment schedule.

Further dosage adjustments, if indicated, should generally occur at intervals of not less than one week since steady state for the active metabolite would not be achieved for approximately one week in the typical patient. When dosage adjustments are necessary, small increments/ decrements of 1 mg are recommended.

In controlled clinical trials, optimal therapeutic effects were seen in the 4 to 8 mg per day dose range. However, clinical experience indicates that in the majority of patients adequate therapeutic effect is achieved at the 6 mg per day dose. Doses above 10 mg per day have not been shown to be more efficacious than lower doses and were associated with more extrapyramidal symptoms and other adverse events.

The safety of RISPERDAL[®] has not been established above 16 mg total daily dose, administered twice daily. If administered once daily, safety has not been established beyond a single dose of 8 mg.

Switching from Other Antipsychotics

When medically appropriate, gradual discontinuation of the previous treatment, while RISPERDAL[®] therapy is initiated, is recommended. In all cases, the period of overlapping antipsychotic administration should be minimized. When switching patients from depot antipsychotics, initiate RISPERDAL[®] therapy in place of the next scheduled injection. The need for continuing existing antiparkinsonian medications should be re-evaluated periodically.

Maintenance Therapy

It is recommended that responding patients be continued on RISPERDAL[®] at the lowest dose needed to maintain remission. Patients should be reassessed periodically to determine the need for maintenance treatment. While there is no body of evidence available to answer the question of how long the patient should be treated with RISPERDAL[®], the effectiveness of maintenance treatment is well established for many other antipsychotic drugs.

Severe Dementia of the Alzheimer Type

Physicians are advised to assess the risks and benefits of the use of RISPERDAL[®] in elderly patients with dementia of the Alzheimer type, taking into account risk predictors for stroke or existing cardiovascular comorbidities in the individual patient (see INDICATIONS, WARNINGS AND PRECAUTIONS and ADVERSE REACTIONS).

Discontinuation should be considered if signs and symptoms of cerebrovascular adverse events occur.

A starting dose of RISPERDAL[®] 0.25 mg b.i.d. is recommended. This dosage should be adjusted by increments of 0.25 mg per day approximately every 2 to 4 days. The optimal dose is 0.5 mg b.i.d. (1.0 mg per day) for most patients. Some patients, however, may benefit from higher doses up to a maximum of 1.0 mg b.i.d. (2.0 mg per day).

Periodic dosage adjustments (increase or decrease) or discontinuation of treatment should be considered because of the instability of the symptoms treated.

Since there is no experience in younger patients, dosage recommendations cannot be made.

Bipolar Mania

RISPERDAL[®] should be administered on a once-daily schedule, starting with 2 mg to 3 mg per day. Dosage adjustments, based on clinical response and tolerability, should occur at intervals of not less than 24 hours and in dosage increments or decrements of 1 mg per day. RISPERDAL[®] doses higher than 6 mg per day were not studied in patients with bipolar disorder. In two controlled trials, the most common daily dose was 1–4 mg/day. In each of the three controlled trials, RISPERDAL[®] was effective across the dose range used, although the effect size in the 3–4 mg/day mean modal dose group was larger than in the 5-6 mg/day mean modal

dose group (mean modal dose is the average of the most frequent daily dose across the three trials).

The safety and effectiveness of RISPERDAL[®] for long-term use and for prophylactic use in bipolar disorder have not been evaluated. Physicians who elect to use RISPERDAL[®] for extended periods should periodically re-evaluate the long-term risks and benefits of the drug for the individual patient.

Special Populations

Pediatrics

RISPERDAL[®] has not been studied in children younger than 18 years old.

Geriatrics

Risperidone is substantially excreted by the kidneys. Thus, the risk of toxic reactions to this drug may be greater in patients with impaired renal function. Because elderly patients are more likely to have decreased renal function, caution should be taken in dose selection and titration. It may also be useful to monitor renal function in these patients (see WARNINGS AND PRECAUTIONS, Special Populations and ACTION AND CLINICAL PHARMACOLOGY, Special Populations and Conditions).

In elderly schizophrenic patients, the doses of RISPERDAL[®] should be adjusted slowly from a 0.25 mg b.i.d. starting dose to a maximum daily dose of 3 mg. Since the elimination of RISPERDAL[®] is somewhat slower in these patients, the potential for accumulation should be considered (see **ACTION AND CLINICAL PHARMACOLOGY, Special Populations and Conditions**).

Patients Prone to Hypotension

Caution should be exercised in patients prone to hypotension and the use of lower starting doses of 0.25 to 0.5 mg b.i.d. should be considered.

Patients with Hepatic Impairment

RISPERDAL[®] should be used with caution in patients with hepatic impairment.

Patients with impaired hepatic function have increases in plasma concentration of the free fraction of risperidone and this may result in an enhanced effect. In general, starting and consecutive dosing should be halved, and dose titration should be slower for patients with hepatic impairment, administered on a b.i.d. schedule.

In patients with schizophrenia and related psychotic disorders with impaired liver function, the starting dose should be 0.25 to 0.5 mg b.i.d. This dosage can be individually adjusted in 0.5 mg b.i.d. increments to 1 to 2 mg b.i.d. Increases to dosages above 1.5 mg b.i.d. should generally occur at intervals of at least 1 week (see WARNINGS AND PRECAUTIONS, Hepatic/Biliary/Pancreatic and ACTION AND CLINICAL PHARMACOLOGY, Special Populations and Conditions).

Patients with Renal Impairment

RISPERDAL[®] should be used with caution in patients with renal impairment.

Patients with renal impairment have less ability to eliminate the active antipsychotic fraction than normal adults. In general, starting and consecutive dosing should be halved, and dose titration should be slower for patients with renal impairment, administered on a b.i.d. schedule. The

recommended initial dose is 0.5 mg b.i.d. and dosage increases should be in increments of no more than 0.5 mg b.i.d. Increases to dosages above 1.5 mg b.i.d. should generally occur at intervals of at least 1 week. In some patients, slower titration may be medically appropriate (see **WARNINGS AND PRECAUTIONS, Renal** and **ACTION AND CLINICAL PHARMACOLOGY, Special Populations and Conditions**).

4.3 Administration

RISPERDAL[®] may be taken with or without meals. In order to avoid orthostatic hypotension, the dose of RISPERDAL[®] should be adjusted gradually.

4.4 Missed Dose

The missed dose should be taken at the next scheduled dose. Doses should not be doubled.

5 OVERDOSAGE

For management of a suspected drug overdose, contact your regional Poison Control Centre.

Cases of overdose have been reported with RISPERDAL[®]; the estimated doses were between 20 and 360 mg. In general, reported signs and symptoms were those resulting from an exaggeration of the drug's known pharmacological effects, namely drowsiness, sedation, tachycardia, hypotension and extrapyramidal symptoms. In overdose, QT-prolongation, widened QRS complex, convulsions, hyponatremia and hypokalemia were also reported. Torsades de pointes has been reported in association with combined overdose of oral RISPERDAL[®] and paroxetine.

Treatment of Overdosage

Since there is no specific antidote to RISPERDAL[®], treatment is primarily supportive. A patent airway must be established and maintained to ensure adequate ventilation and oxygenation. Administration of activated charcoal together with a laxative should be considered.

Cardiovascular monitoring should commence immediately and should include continuous electrocardiographic monitoring to detect possible arrhythmias. Hypotension and circulatory collapse should be treated with appropriate measures such as intravenous fluids. Epinephrine should not be used since beta stimulation may worsen hypotension in the setting of RISPERDAL[®]-induced alpha blockade. In cases of severe extrapyramidal reactions, anticholinergic medication should be administered. Close medical supervision and monitoring should continue until the patient recovers.

In managing overdosage, the physician should consider the possibility of multiple drug involvement.

6 DOSAGE FORMS, STRENGTHS, COMPOSITION AND PACKAGING

Rout of Administration	Dosage Form / Strength / Composition	Nonmedicinal Ingredients	
Oral	Solution, 1 mg/mL risperidone (as risperidone tartrate)	Tartaric acid, benzoic acid, sodium hydroxide and purified water	

RISPERDAL[®] 1 mg/mL oral solution is supplied in 30 mL bottles, with a plastic child-resistant closure and a calibrated (in milligrams and millilitres) pipette. The minimum calibrated volume is 0.25 mL, while the maximum calibrated volume is 3 mL. Calibration marks every 0.25 mL up to 3 mL are printed on this pipette.

Patient Instructions (including illustrations) for using the RISPERDAL[®] calibrated dispensing pipette are provided (see **PATIENT MEDICATION INFORMATION**). Tests indicate that RISPERDAL[®] oral solution is compatible with the following beverages: water, coffee, orange juice and low-fat milk. However, it is NOT compatible with cola or tea.

7 WARNINGS AND PRECAUTIONS

Please see the Serious Warnings and Precautions Box at the beginning of Part I: HEALTH PROFESSIONAL INFORMATION.

General

Body Temperature Regulation

Disruption of the body's ability to reduce core body temperature has been attributed to antipsychotic drugs. Appropriate care is advised when prescribing RISPERDAL[®] for patients who will be experiencing conditions which may contribute to an elevation or reduction of core temperature, e.g., exercising strenuously, exposure to extreme heat or cold, receiving concomitant medication with anticholinergic activity, or being subject to dehydration (see **ADVERSE REACTIONS, Post-Market Adverse Reactions**).

Dysphagia

Esophageal dysmotility and aspiration have been associated with antipsychotic drug use. Aspiration pneumonia is a common cause of morbidity and mortality in patients with advanced Alzheimer's dementia. RISPERDAL[®] and other antipsychotic drugs should be used cautiously in patients at risk for aspiration pneumonia.

Falls

Somnolence, postural hypotension, motor and sensory instability have been reported with the use of antipsychotics, including RISPERDAL[®], which may lead to falls and, consequently, fractures or other fall-related injuries. For patients, particularly the elderly, with diseases, conditions, or medications that could exacerbate these effects, assess the risk of falls when initiating antipsychotic treatment and recurrently for patients on long-term antipsychotic therapy.

Carcinogenesis and Mutagenesis *Carcinogenesis*

Carcinogenicity studies were conducted in Swiss albino mice and Wistar rats. Risperidone was administered in the diet at doses of 0.63, 2.5 and 10 mg/kg for 18 months to mice and for 25 months to rats. These doses are equivalent to 2.4, 9.4 and 37.5 times the maximum recommended human dose (MRHD) (16 mg/day) on a mg/kg basis or 0.2, 0.75 and 3 times the MRHD (mice) or 0.4, 1.5 and 6 times the MRHD (rats) on a mg/m² basis. A maximum tolerated dose was not achieved in male mice. There were statistically significant increases in pituitary gland adenomas, endocrine pancreas adenomas, and mammary gland adenocarcinomas. Table 1.1 summarizes the multiples of the human dose on a mg/m² (mg/kg) basis at which these tumours occurred.

		Species Sex	Multiples of Maximum Human Dose in mg/m² (mg/kg)		
Tumour Type	Species		Lowest Effect Level	Highest No-Effect Level	
Pituitary adenomas	uitary adenomas mouse female		0.75 (9.4)	0.2 (2.4)	
Endocrine pancreas adenomas	rat	male	1.5 (9.4)	0.4 (2.4)	
Mammary gland adenocarcinomas	mouse	female	0.2 (2.4)	none	
	rat	female	0.4 (2.4)	none	
	rat	male	6.0 (37.5)	1.5 (9.4)	
Mammary gland neoplasm, Total	rat	male	1.5 (9.4)	0.4 (2.4)	

 Table 1.1: Summary of carcinogenicity studies in mice and rats

Antipsychotic drugs have been shown to chronically elevate prolactin levels in rodents. Serum prolactin levels were not measured during the risperidone carcinogenicity studies; however, measurements during subchronic toxicity studies showed that risperidone elevated serum prolactin levels 5- to 6-fold in mice and rats at the same doses used in the carcinogenicity studies. An increase in mammary, pituitary, and endocrine neoplasms has been found in rodents after chronic administration of other antipsychotic drugs and is considered to be prolactin-mediated. The relevance for human risk of the findings of prolactin-mediated endocrine tumours is unknown (see **WARNINGS AND PRECAUTIONS, Endocrine and Metabolism**).

Mutagenicity

Risperidone had no mutagenic effects when tested by the DNA-repair test in rat hepatocytes, the Ames reverse mutation test in *Salmonella typhimurium* and *Escherichia coli*, the mammalian cell gene mutation test in mouse lymphoma cells, the sex-linked recessive lethal test in *Drosophila melanogaster*, the chromosome aberration test in human lymphocytes and Chinese hamster lung cells, and the micronucleus test in the mouse bone marrow cells.

Impairment of Fertility

Risperidone (0.16 to 5 mg/kg) was shown to impair mating, but not fertility, in Wistar rats in three reproductive studies (two Segment I and a multigenerational study) at doses 0.1 to 3 times the maximum recommended human dose (MRHD) on a mg/m² basis. The effect appeared to be in females, since impaired mating behaviour was not noted in the Segment I study in which males only were treated. In a subchronic study in Beagle dogs in which risperidone was administered at doses of 0.31 to 5 mg/kg, sperm motility and concentration were decreased at

doses 0.6 to 10 times the MRHD on a mg/m² basis. Dose-related decreases were also noted in serum testosterone at the same doses. Serum testosterone and sperm parameters partially recovered, but remained decreased after treatment was discontinued. No no-effect doses were noted in either rat or dog.

Cardiovascular

During clinical trials, RISPERDAL[®] has been observed to cause orthostatic hypotension and tachycardia, especially during the initial dose titration period and the first few weeks of treatment. Rare cases of syncope, cardiac arrhythmias and first degree AV-block have been reported. Clinically significant hypotension has also been observed post-marketing with concomitant use of risperidone and antihypertensive treatment. The likelihood of excessive hypotension or syncope can be minimized by limiting the initial dose of the drug to 1-2 mg per day, o.d. or b.i.d., in adult patients and to 0.25 to 0.5 mg b.i.d. in special patient populations, and by increasing the dose slowly (see **DOSAGE AND ADMINISTRATION**). A dose reduction should be considered if hypotension occurs.

Patients with a history of clinically significant cardiac disorders were excluded from clinical trials. Therefore, RISPERDAL[®] should be used with caution in patients with cardiovascular diseases (e.g., heart failure, history of myocardial infarction or ischemia, cerebrovascular disease, conduction abnormalities) and other conditions such as dehydration and hypovolemia. Special care should be taken to avoid hypotension in patients with a history of cerebrovascular insufficiency or ischemic heart disease, and in patients taking medications to lower blood pressure. Monitoring of orthostatic vital signs should be considered in all such patients.

QT Interval

As with other antipsychotics, caution should be exercised when RISPERDAL[®] is prescribed in patients with a history of cardiac arrhythmias, in patients with congenital long QT syndrome, and in concomitant use with drugs known to prolong the QT interval.

Endocrine and Metabolism

Dyslipidemia

Undesirable alterations in lipids have been observed in patients treated with atypical antipsychotics.

Hyperglycemia and Diabetes Mellitus

As with some other antipsychotics, hyperglycemia, diabetes mellitus and exacerbation of preexisting diabetes, in some cases serious and associated with ketoacidosis or hyperosmolar coma or death, have been reported during the use of RISPERDAL[®] (see **ADVERSE REACTIONS, Post-Market Adverse Reactions**).

Diabetic ketoacidosis (DKA) has occurred in patients treated with antipsychotics with no reported history of hyperglycemia. Appropriate clinical monitoring of patients treated with antipsychotics is advisable in accordance with utilized antipsychotic guidelines.

Assessment of the relationship between atypical antipsychotic use and glucose abnormalities is complicated by the possibility of an increased background risk of diabetes mellitus in patients with schizophrenia and the increasing incidence of diabetes mellitus in the general population. Given these confounders, the relationship between atypical antipsychotic use and hyperglycemia-related adverse events is not completely understood. However, epidemiological studies suggest an increased risk of treatment-emergent hyperglycemia-related adverse events

in patients treated with the atypical antipsychotics. Precise risk estimates for hyperglycemiarelated adverse events in patients treated with atypical antipsychotics are not available.

Any patient treated with atypical antipsychotics, including RISPERDAL[®], should be monitored for symptoms of hyperglycemia and diabetes mellitus including polydipsia, polyuria, polyphagia, and weakness. Patients who develop symptoms of hyperglycemia and diabetes mellitus during treatment with atypical antipsychotics should undergo fasting blood glucose testing. In some cases, hyperglycemia has resolved when the atypical antipsychotic was discontinued; however, some patients required continuation of antidiabetic treatment despite discontinuation of the suspect drug. Patients with risk factors for diabetes mellitus (e.g., obesity, family history of diabetes) who are starting treatment with atypical antipsychotics should undergo fasting blood glucose testing at the beginning of treatment and periodically during treatment. Patients with an established diagnosis of diabetes mellitus who are started on atypical antipsychotics should be monitored regularly for worsening of glucose control.

Hyperprolactinemia

As with other atypical antipsychotics that antagonize dopamine D2 receptors, risperidone elevates prolactin levels and the elevation persists during chronic administration.

Schizophrenia: In controlled clinical trials, prolactin levels were higher in patients treated with RISPERDAL[®] than in haloperidol-treated patients; however, the incidence of solicited adverse events considered to be possibly prolactin related in patients treated with RISPERDAL[®] (≤10 mg/day) was low (<6%), and similar to that in haloperidol-treated patients (see **ADVERSE REACTIONS**, Table 1.2).

Bipolar disorder: In controlled clinical trials, patients treated with RISPERDAL[®] had higher prolactin levels than patients treated with haloperidol. The incidence of potentially prolactin-related adverse events in patients treated with 1–6 mg/day RISPERDAL[®] was 2.3%, and greater than what was reported for patients on placebo (0.5%) or haloperidol (0%) (see **ADVERSE REACTIONS**).

Since tissue culture experiments indicate that approximately one-third of human breast cancers are prolactin dependent *in vitro*, RISPERDAL[®] should only be administered to patients with previously detected breast cancer if the benefits outweigh the potential risks. Caution should also be exercised when considering RISPERDAL[®] treatment in patients with pituitary tumours. Possible manifestations associated with elevated prolactin levels are amenorrhea, galactorrhea, gynecomastia, abnormal sexual function, ejaculation failure, decreased libido, impotence, nonpuerperal lactation and menorrhagia (see **ADVERSE REACTIONS**). Long-standing hyperprolactinemia when associated with hypogonadism may lead to decreased bone mineral density in both female and male subjects.

In carcinogenicity studies, the administration of risperidone resulted in an increase in the incidence of mammary neoplasms in both rats and mice. In addition, adenomas of the endocrine pancreas in male rats and pituitary adenomas in female mice have been noted. These changes have been attributed to elevated prolactin levels and have also been observed with other dopamine receptor antagonists. The physiological differences between rats and humans with regard to prolactin make the clinical significance of these findings unclear. To date, neither clinical studies nor epidemiological studies have shown an association between chronic administration of these drugs and mammary tumorigenesis.

Weight Gain

Significant weight gain has been reported in both clinical trials and post-marketing. Monitoring weight gain is advised when RISPERDAL[®] is being used (see **ADVERSE REACTIONS, Post-Market Adverse Reactions**).

Schizophrenia: In pooled 6- to 8-week placebo-controlled clinical trials, which compared RISPERDAL[®] and placebo in the treatment of schizophrenia, 18% of patients treated with RISPERDAL[®] and 9% of placebo-treated patients met a weight gain criterion of \geq 7% of baseline body weight. This difference was statistically significant. With continued treatment, weight gain (mean: 2.3 kg in long-term studies) has been seen.

Bipolar disorder: In the 3-week controlled clinical trials, the incidence of weight increases of \geq 7% was similar among patients treated with placebo, risperidone and haloperidol (2.5%, 2.6% and 3.5%, respectively). The incidence of patients with weight increases of \geq 7% was higher with longer treatment duration: 16.7% in patients who received an additional 9 weeks of risperidone during open-label treatment extensions and 15% and 11% in patients treated for a total of 12 weeks with risperidone and haloperidol, respectively.

Gastrointestinal

Antiemetic Effect

Consistent with its dopamine antagonistic effects, RISPERDAL[®] may have an antiemetic effect. Such an effect may mask signs of toxicity due to overdosage with other drugs, or may mask symptoms of disease such as brain tumour, or intestinal obstruction or Reye's syndrome.

Genitourinary

Priapism

Drugs with alpha-adrenergic blocking effects have been reported to induce priapism. Priapism has been reported with risperidone during post-marketing surveillance. This adverse reaction, as with other psychotropic drugs, did not appear to be dose dependent and did not correlate with the duration of treatment.

Hematologic

Leukopenia, Neutropenia, and Agranulocytosis Class Effect

In clinical trial and/or post-marketing experience, events of leukopenia/neutropenia have been reported temporally related to antipsychotic agents, including RISPERDAL[®]. Granulocytopenia and agranulocytosis have also been reported.

Possible risk factors for leukopenia/neutropenia include pre-existing low white blood cell count (WBC) and history of drug-induced leukopenia/neutropenia. Patients with a history of a clinically significant low WBC or a drug-induced leukopenia/neutropenia should be monitored during the first few months of therapy and discontinuation of RISPERDAL[®] should be considered at the first sign of a clinically significant decline in WBC in the absence of other causative factors.

Patients with clinically significant neutropenia should be carefully monitored for fever or other symptoms or signs of infection and treated promptly if such symptoms or signs occur. Patients with severe neutropenia (absolute neutrophil count <1 x 10⁹/L) should discontinue RISPERDAL[®] and have their WBC followed until recovery (see **ADVERSE REACTIONS, Post-Market Adverse Reactions**).

Venous Thromboembolism

Venous thromboembolism (VTE), including fatal pulmonary embolism, has been reported with antipsychotic drugs, including RISPERDAL[®], in case reports and/or observational studies. When prescribing RISPERDAL[®] all potential risk factors for VTE should be identified and preventative measures undertaken.

Hepatic/Biliary/Pancreatic

Although the pharmacokinetics of RISPERDAL[®] in patients with hepatic impairment were comparable to those in young volunteers, the free fraction of risperidone was increased by about 35% (see **ACTION AND CLINICAL PHARMACOLOGY, Special Populations and Conditions,** Table 1.9). Since this may lead to a more pronounced pharmacological effect, lower starting doses and lower maximal doses are recommended in patients with any degree of hepatic impairment (see **DOSAGE AND ADMINISTRATION**).

Neurologic

Extrapyramidal symptoms and psychostimulants

Caution is warranted in patients receiving both psychostimulants (e.g. methylphenidate) and risperidone concomitantly, as extrapyramidal symptoms could emerge when adjusting one or both medications. Gradual withdrawal of one or both treatments should be considered (see **DRUG INTERACTIONS, Drug-Drug Interactions**).

Neuroleptic Malignant Syndrome (NMS)

Neuroleptic malignant syndrome is a potentially fatal symptom complex that has been reported in association with antipsychotic drugs, including RISPERDAL[®].

Clinical manifestations of NMS are hyperthermia, muscle rigidity, altered mental status (including catatonic signs) and evidence of autonomic instability (irregular blood pressure, tachycardia, cardiac arrhythmias, and diaphoresis). Additional signs may include elevated creatine phosphokinase, myoglobinuria (rhabdomyolysis) and acute renal failure.

In arriving at a diagnosis, it is important to identify cases where the clinical presentation includes both serious medical illness (e.g., pneumonia, systemic infection, etc.) and untreated or inadequately treated extrapyramidal signs and symptoms. Other important considerations in the differential diagnosis include central anticholinergic toxicity, heat stroke, drug fever, and primary central nervous system pathology.

The management of NMS should include: 1) immediate discontinuation of all antipsychotic drugs including RISPERDAL[®], and other drugs not essential to concurrent therapy; 2) intensive symptomatic treatment and medical monitoring; and 3) treatment of any concomitant serious medical problems for which specific treatments are available. There is no general agreement about specific pharmacological treatment regimens for uncomplicated NMS.

If a patient requires antipsychotic drug treatment after recovery from NMS, the potential reintroduction of drug therapy should be carefully considered. The patient should be carefully monitored, since recurrence of NMS has been reported.

Potential Effect on Cognitive and Motor Performance

Since RISPERDAL[®] may cause somnolence, patients should be cautioned against driving a car or operating hazardous machinery until they are reasonably certain that RISPERDAL[®] does not affect them adversely.

Schizophrenia: In controlled clinical trials (see **ADVERSE REACTIONS**, Tables 1.3 and 1.4), the incidence of somnolence in patients on RISPERDAL[®] was clinically similar to placebo (3-4% of patients on RISPERDAL[®] ≤ 10 mg versus 1% of patients on placebo).

Bipolar disorder: In controlled clinical trials for the acute management of manic episodes (see **ADVERSE REACTIONS**, Table 1.7), the incidence of somnolence was higher in patients treated with RISPERDAL[®] compared to placebo or haloperidol (12% of patients on RISPERDAL[®] 1–6 mg/day versus 4% of patients on placebo and 4% of patients on haloperidol).

Seizures

Antipsychotic drugs are known to lower the seizure threshold. In clinical trials, seizures have occurred in a few patients treated with RISPERDAL[®]. Therefore, caution should be used in administering RISPERDAL[®] to patients having a history of seizures or other predisposing factors.

Tardive Dyskinesia (TD)

A syndrome consisting of potentially irreversible, involuntary, dyskinetic movements may develop in patients treated with conventional antipsychotic drugs. Although TD appears to be most prevalent in the elderly, especially elderly females, it is impossible to predict at the onset of treatment which patients are likely to develop TD. It has been suggested that the occurrence of parkinsonian side effects is a predictor for the development of TD. In clinical studies, the observed incidence of drug-induced parkinsonism was lower with risperidone than with haloperidol. In the optimal clinical dose range, the difference between risperidone and haloperidol was significant. The risk of developing TD may be less with risperidone. In longer-term clinical studies, risperidone was associated with a lower incidence of treatment-emergent dyskinesia compared to haloperidol.

The risk of developing TD and the likelihood that it will become irreversible are believed to increase as the duration of treatment and the total cumulative dose of antipsychotic drugs administered to the patient increase. However, the syndrome can develop, although less commonly, after relatively brief periods of treatment at low doses. There is no known treatment for established cases of TD. The syndrome may remit, partially or completely, if antipsychotic drug treatment is withdrawn. However, antipsychotic drug treatment itself may suppress the signs and symptoms of TD, thereby masking the underlying process. The effect of symptom suppression upon the long-term course of TD is unknown.

In view of these considerations, RISPERDAL[®] should be prescribed in a manner that is most likely to minimize the risk of TD. As with any antipsychotic drug, RISPERDAL[®] should be reserved for patients who appear to be obtaining substantial benefit from the drug. In such patients, the smallest dose and the shortest duration of treatment should be sought. The need for continued treatment should be reassessed periodically.

If signs and symptoms of TD develop during treatment with RISPERDAL[®], withdrawal of the drug should be considered. However, some patients may require treatment with RISPERDAL[®] despite the presence of the syndrome.

Use in Patients with Parkinson's Disease or Dementia with Lewy Bodies (DLB)

Physicians should weigh the risks versus the benefits when prescribing antipsychotics, including RISPERDAL[®], to patients with Parkinson's Disease or Dementia with Lewy Bodies (DLB) since both groups may be at increased risk of Neuroleptic Malignant Syndrome as well as having an increased sensitivity to antipsychotic medications. Manifestation of this increased sensitivity can include confusion, obtundation, and postural instability with frequent falls, in addition to extrapyramidal symptoms.

Ophthalmologic

Intraoperative Floppy Iris Syndrome

Intraoperative Floppy Iris Syndrome (IFIS) has been observed during cataract surgery in patients treated with medicines with alpha1a-adrenergic antagonist effect, including RISPERDAL[®] (see **ADVERSE REACTIONS, Post-Market Adverse Reactions**).

This variant of small pupil syndrome is characterized by the combination of a flaccid iris that billows in response to intraoperative irrigation currents, progressive intraoperative miosis despite preoperative dilation with standard mydriatic drugs and potential prolapse of the iris toward the phacoemulsification incisions. IFIS may increase the risk of eye complications during and after the operation. Current or past use of medicines with alpha1a-adrenergic antagonist effect should be made known to the ophthalmic surgeon in advance of surgery. The potential benefit of stopping alpha1 blocking therapy prior to cataract surgery has not been established and must be weighed against the risk of stopping the antipsychotic therapy.

Psychiatric

Suicide

The possibility of suicide or attempted suicide is inherent in psychosis and bipolar mania, and thus, close supervision and appropriate clinical management of high-risk patients should accompany drug therapy.

Renal

The pharmacokinetics of RISPERDAL[®] were significantly altered in patients with renal disease. In patients with moderate to severe renal disease, clearance of risperidone and its active metabolite 9-hydroxyrisperidone, combined, decreased by 60%, compared to young, healthy subjects (see **ACTION AND CLINICAL PHARMACOLOGY, Special Populations and Conditions**, Table 1.9). Therefore, lower starting doses and lower maximal doses of risperidone are recommended in patients with any degree of renal impairment. It may also be useful to monitor renal function in these patients (see **DOSAGE AND ADMINISTRATION**).

Skin

Severe cutaneous adverse reactions (SCARs), including Stevens-Johnson syndrome (SJS), toxic epidermal necrolysis (TEN) and drug reaction with eosinophilia and systemic symptoms (DRESS) are potentially life threatening adverse drug reactions that have been reported with atypical antipsychotic exposure. SCARs commonly present as a combination of the following symptoms: malaise, mucosal ulceration, extensive cutaneous rash or exfoliative dermatitis, fever, lymphadenopathy and possible eosinophilia. Discontinue RISPERDAL[®] if severe cutaneous adverse reactions occur (see **ADVERSE REACTIONS, Post-Market Adverse Reactions**).

7.1 Special Populations

7.1.1 Pregnant Women

Teratogenic Effects

The safety of RISPERDAL[®] during pregnancy has not been established. A retrospective observational cohort study based on a US claims database compared the risk of congenital malformations for live births among women with and without antipsychotic use during the first trimester of pregnancy. Compared to no antipsychotic exposure, the relative risk of congenital malformations with risperidone, after adjusting for confounder variables available in the database, was statistically significant (relative risk=1.26, 95% CI: 1.02-1.56). No biological mechanism has been identified to explain these findings and teratogenic effects have not been observed in non-clinical studies. Based on the findings of this single observational study, a causal relationship between *in utero* exposure to risperidone and congenital malformations has not been established.

In animal studies, risperidone did not show direct reproductive toxicity. However, due to its prolactin-elevating and CNS-depressant activities, reproductive performance and pup survival were adversely affected in rats. Risperidone was not teratogenic in either rats or rabbits.

Placental transfer of risperidone occurs in rat pups. There are no adequate and well-controlled studies in pregnant women. However, there was one report of a case of agenesis of the corpus callosum in an infant exposed to risperidone *in utero*. The causal relationship to risperidone therapy is unknown.

Non-Teratogenic Effects

Neonates exposed to antipsychotic drugs (including RISPERDAL[®]) during the third trimester of pregnancy are at risk of extrapyramidal and/or withdrawal symptoms following delivery. There have been reports of agitation, hypertonia, hypotonia, tremor, somnolence, respiratory distress and feeding disorder in these neonates. These complications have varied in severity; while in some cases symptoms have been self-limited, in other cases neonates have required intensive care unit support and prolonged hospitalization.

RISPERDAL[®] should not be used during pregnancy unless the expected benefits to the mother markedly outweigh the potential risks to the fetus.

7.1.2 Breast-feeding

Risperidone appeared in the milk of lactating dogs. The concentration of risperidone was similar in milk and plasma, while that of 9-hydroxyrisperidone was higher in the milk than in plasma. It has been demonstrated that risperidone and 9-hydroxyrisperidone are also excreted in human breast milk.

Breast-feeding should not be undertaken while a patient is receiving RISPERDAL[®].

7.1.3 Pediatrics

Pediatrics (<18 years of age): The safety and efficacy of RISPERDAL[®] in children under the age of 18 have not been established and its use is not recommended.

Weight gain has been observed with atypical antipsychotic use in pediatric and adolescent patient populations. Independent of any drug-specific effects, weight gain can be associated with adverse changes in other metabolic parameters (e.g., glucose and lipid metabolism). Abnormal childhood weight and metabolic status can have adverse effects on cardiovascular outcomes in adulthood. Weight gain and adverse effects on other metabolic parameters associated with typical antipsychotics can be more frequent or more severe in pediatric and adolescent patients than in the adult patients.

The long-term safety, including cardiometabolic effects and effects on growth, maturation and behavioural development in patients under 18 years of age has not been systematically evaluated.

7.1.4 Geriatrics

Geriatrics (>65 years of age): Geriatric patients generally have decreased renal, hepatic and cardiac function, and an increased tendency to postural hypotension. Therefore, lower starting doses, lower rates of dose adjustment and lower maximal doses are recommended in these patients.

Risperidone is substantially excreted by the kidneys. Thus, the risk of toxic reactions to this drug may be greater in patients with impaired renal function. Because elderly patients are more likely to have decreased renal function, caution should be taken in dose selection and titration. It may also be useful to monitor renal function in these patients (see **DOSAGE AND ADMINISTRATION** and **ACTION AND CLINICAL PHARMACOLOGY**, Special Populations and Conditions, Table 1.9).

In schizophrenic patients, doses exceeding 3 mg per day are not recommended. In patients with severe dementia of the Alzheimer type undergoing treatment for aggression or psychotic symptoms, the optimal dose is 0.5 mg b.i.d. (1.0 mg per day) and the maximal dose is 1 mg b.i.d. (2.0 mg per day).

Use in Geriatric Patients with Dementia

Overall Mortality

Elderly patients with dementia treated with atypical antipsychotic drugs have an increased mortality compared to placebo in a meta-analysis of 13 controlled trials of various atypical antipsychotic drugs. In six placebo-controlled trials with RISPERDAL[®] in this population, the incidence of mortality was 4.0% for RISPERDAL[®]-treated patients compared to 3.1% for placebo-treated patients.

Concomitant Use with Furosemide

In risperidone placebo-controlled trials in elderly patients with dementia, a higher incidence of mortality was observed in patients treated with furosemide plus risperidone (7.3%; mean age 89 years, range 75–97) when compared to patients treated with risperidone alone (3.1%; mean age 84 years, range 70–96), furosemide alone (4.1%; mean age 80 years, range 67–90) or placebo without furosemide (2.9%; mean age 88 years, range 71–100). The increase in mortality in patients treated with furosemide plus risperidone was observed in two of the four clinical trials.

No pathophysiological mechanism has been identified to explain this finding, and no consistent pattern for cause of death observed. Nevertheless, caution should be exercised and the risks and benefits of this combination should be considered prior to the decision to use. There was no increased incidence of mortality among patients taking other diuretics as concomitant

medication with risperidone. Irrespective of treatment, dehydration was an overall risk factor for mortality and should therefore be carefully avoided in elderly patients with dementia.

Cerebrovascular Adverse Events (CVAEs) in Elderly Patients with Dementia

Analysis of clinical trials in elderly patients with dementia suggests that the use of RISPERDAL[®] in dementia patients may be associated with an increased incidence of reports of CVAEs such as stroke and transient ischemic attacks, including fatalities. In placebo-controlled trials, there was a significantly higher incidence of CVAEs in patients treated with RISPERDAL[®] compared to placebo-treated patients (see **ADVERSE REACTIONS**). There is insufficient information to determine whether CVAEs in elderly patients with dementia are associated specifically with RISPERDAL[®] or other antipsychotic agents.

Therefore, physicians are advised to assess risks and benefits of the use of RISPERDAL[®] in elderly patients with dementia taking into account risk predictors for stroke in the individual patient. Patients/caregivers should be advised to immediately report signs and symptoms of potential CVAEs such as sudden weakness or numbness in the face, arms or legs, and speech or vision problems (see **INDICATIONS, ADVERSE REACTIONS** and **DOSAGE AND ADMINISTRATION**).

All treatment options should be considered without delay, including discontinuation. Furthermore, caution should be exercised in prescribing RISPERDAL[®] to patients with vascular comorbidities, such as hypertension and cardiovascular disease (see **WARNINGS AND PRECAUTIONS, Cardiovascular**).

<u>Dysphagia</u>

Esophageal dysmotility and aspiration have been associated with antipsychotic drug use. Aspiration pneumonia is a common cause of morbidity and mortality in patients with advanced Alzheimer's dementia. RISPERDAL[®] and other antipsychotic drugs should be used cautiously in patients at risk for aspiration pneumonia.

8 ADVERSE REACTIONS

8.1 Clinical Trial Adverse Reactions

Because clinical trials are conducted under very specific conditions, the adverse reaction rates observed in the clinical trials may not reflect the rates observed in practice and should not be compared to the rates in the clinical trials of another drug. Adverse reaction information from clinical trials is useful for identifying drug-related adverse events and for approximating rates.

Schizophrenia and Related Psychotic Disorders

Adverse Events Associated with Discontinuation of Treatment

An estimated 9% of approximately 1800 patients who received RISPERDAL[®] (risperidone) in controlled clinical trials discontinued treatment due to adverse reactions. The more common events causing discontinuation included: **Psychiatric** (4.1%): primarily psychosis, agitation, suicide attempt, somnolence; **Neurological** (3.2%): primarily extrapyramidal disorder, dizziness; and **Cardiovascular** (1.2%): primarily hypotension. Other events leading to discontinuation included: tachycardia/palpitations (0.6%), nervousness (0.4%), nausea (0.3%) and insomnia (0.3%).

Commonly Observed Adverse Events in Short-term Clinical Trials

The most frequent adverse reactions reported during clinical trials with RISPERDAL[®] were insomnia, agitation, extrapyramidal disorder, anxiety, headache and rhinitis (see and Table 1. and Table 1.). In some instances, it has been difficult to differentiate adverse events from symptoms of the underlying psychosis.

Serious Adverse Events

The most serious adverse reactions reported were rare cases of syncope, cardiac arrhythmias, first degree AV-block, and seizures.

Extrapyramidal Symptoms

Parkinsonian side effects reported were usually mild but dose related; they were reversible upon dose reduction and/or administration of antiparkinsonian medication.

Vital Sign Changes

Hypotension (including orthostatic) and tachycardia (including reflex tachycardia) have been observed following the administration of RISPERDAL[®] (see **WARNINGS AND PRECAUTIONS, Cardiovascular**).

ECG Changes

Electrocardiograms were evaluated in patients treated with RISPERDAL[®] (N=380), haloperidol (N=126) and placebo (N=120). In the RISPERDAL[®] group, eight patients had a slight increase in QTc intervals from less than 450 msec at baseline to intervals ranging from 450 to 474 msec during treatment. Changes of this type were not seen in placebo-treated patients but were observed in three haloperidol-treated subjects.

Hyperprolactinemia

RISPERDAL[®] elevated plasma prolactin levels. Associated manifestations, namely amenorrhea, galactorrhea, and menorrhagia, have occurred.

In controlled clinical trials prolactin levels were higher in patients treated with RISPERDAL[®] than in haloperidol-treated patients; however, the incidence of solicited adverse events considered to be possibly prolactin-related in patients treated with RISPERDAL[®] (\leq 10 mg/day) was low (<6%), and similar to that in haloperidol-treated patients.

Table 1.2: Prolactin-related adverse events solicited from women and men in the two fixed-dose
schizophrenia trials

	RISPERDAL [®] (mg/day)			Placebo	
	1–2	4–6	8–10	Flacebo	
Women	N=78	N=90	N=98	N=14	
Amenorrhea	5 (6%)	4 (4%)	6 (6%)	1 (7%)	
Galactorrhea	1 (1%)	2 (2%)	2 (2%)	0	
Men	N=238	N=223	N=219	N=74	
Ejaculatory dysfunction	7 (3%)	6 (3%)	9 (4%)	2 (3%)	
Erectile dysfunction	6 (2%)	9 (4%)	6 (3%)	1 (1%)	
Gynecomastia	2 (1%)	0	1 (<1%)	1 (1%)	

Note: Adverse events were solicited using the UKU questionnaire. See Kleinberg DL, Davis JM, De Coster R, Van Baelen B, Brecher M. Prolactin levels and adverse events in patients treated with risperidone. J Clin Psychopharmacol 1999;19(1):57-61.

<u>Weight Gain</u>

In a pool of 6- to 8-week placebo-controlled clinical trials, which compared RISPERDAL[®] and placebo in the treatment of schizophrenia, 18% of patients treated with RISPERDAL[®] and 9% of placebo-treated patients met a weight gain criterion of \geq 7% of baseline body weight. This difference was statistically significant. With continued treatment, weight gain (mean: 2.3 kg in long-term studies) has been seen.

Other Adverse Events

Erectile dysfunction, ejaculatory dysfunction, orgastic dysfunction, and rash have also been reported during treatment with RISPERDAL[®]. As with other antipsychotics, cases of water intoxication, either due to polydipsia or to syndrome of inappropriate secretion of antidiuretic hormone (SIADH), have occasionally been reported during treatment with RISPERDAL[®].

Adverse Events in North American Studies

Table 1. enumerates adverse events that occurred at an incidence of 1% or more, and were at least as frequent among patients treated with RISPERDAL[®] receiving doses of \leq 10 mg/day as among placebo-treated patients in the pooled results of two 6- to 8-week controlled trials. Patients received RISPERDAL[®] at fixed doses of 2, 6, 10, or 16 mg/day in the dose comparison trial, or up to a maximum dose of 10 mg/day in the flexible dose study. Table 1. shows the percentage of patients in each dose group (\leq 10 mg/day or 16 mg/day) who spontaneously reported at least one episode of an event at some time during their treatment. Patients given doses of 2, 6, or 10 mg did not differ substantially in these rates. Reported adverse events were classified using the World Health Organization preferred terms.

RISPERDAL®		
≤10 mg/day (N=324)	16 mg/day (N=77)	Placebo (N=142)
26%	23%	19%
22%	26%	20%
12%	20%	9%
		1%
1%	3%	1%
17%	34%	16%
14%	12%	12%
4%	7%	1%
7%	13%	3%
6%	4%	3%
5%	10%	4%
5%	7%	4%
4%	1%	0%
	0%	1%
2%	0%	0%
10%	8%	4%
3%	3%	1%
2%	1%	1%
2%	3%	0%
1%	0%	0%
2%	0%	1%
	<pre>≤10 mg/day (N=324)</pre> 26% 22% 12% 3% 1% 17% 14% 4% 7% 6% 5% 5% 5% 5% 4% 2% 2% 2% 10% 3% 2% 2% 1%	≤10 mg/day (N=324)16 mg/day (N=77)26% 22% 22% 12% 3% 3% 1%23% 26% 12% 3% 3%

Table 1.3: Treatment-emergent adverse experience incidence in 6- to 8-week controlled clinical trials in schizophrenia¹

	RISPER	DAL®	
Body System/ Preferred Term	≤10 mg/day (N=324)	16 mg/day (N=77)	Placebo (N=142)
Chest pain Fever	2% 2%	3% 3%	1% 0%
Dermatological Rash Dry skin Seborrhea	2% 2% 1%	5% 4% 0%	1% 0% 0%
Infections Upper respiratory	3%	3%	1%
Visual Abnormal vision	2%	1%	1%
Musculoskeletal Arthralgia	2%	3%	0%
Cardiovascular Tachycardia	3%	5%	0%

Events reported by at least 1% of patients treated with RISPERDAL[®] ≤10 mg/day are included, and are rounded to the nearest %. Comparative rates for RISPERDAL[®] 16 mg/day and placebo are provided as well. Events for which the RISPERDAL[®] incidence (in both dose groups) was equal to or less than placebo are not listed in the table, but included the following: nervousness, injury, and fungal infection.

groups) was equal to or less than placebo are not isted in the table, but included the following: nervousness, injury, and fungal infection.
 ² Includes tremor, dystonia, hypokinesia, hypertonia, hyperkinesia, oculogyric crisis, ataxia, abnormal gait, involuntary muscle contractions, hyporeflexia, akathisia, and extrapyramidal disorders. Although the incidence of "extrapyramidal symptoms" does not appear to differ for the "≤10 mg/day" group and placebo, the data for individual dose groups in fixed-dose trials do suggest a dose/response relationship.

Adverse Events in All International Trials

Table 1. lists the overall incidence of adverse reactions noted for all international controlled clinical trials including the North American trials. Some adverse events were reported at a higher incidence in the North American trials than appear in Table 1., due to differences in reporting practices and/or methodology.

Table 1.4: Adverse reactions reported at a frequency of ≥1% in all international trials in schizophrenia ¹

Padu Svetam/	RISPERDAL[®]		Placebo
Body System/ Preferred Term	≤10 mg/day (N=1202)	>10 mg/day (N=535)	(N=176)
Psychiatric Insomnia Agitation Anxiety Somnolence Nervousness Impaired concentration Aggressive reaction Suicide attempt Psychosis	13% 9% 7% 4% 2% 1% 1% 1% 1%	10% 7% 6% 2% 2% 0% 1% 2% 1%	16% 16% 7% 1% 3% 0% 3% 1% 0%
Neurological Extrapyramidal disorder Headache Dizziness Hyperkinesia (includes akathisia) Tremor Rigidity Hypokinesia Dystonia Oculogyric crisis Dyskinesia	7% 6% 3% 2% 1% 1% 1% 1% 1% 1%	13% 3% 2% 3% 2% 2% 1% 2% 1% 1%	7% 10% 1% 2% 2% 2% 1% 1% 1% 1%

Gastrointestinal Constipation Nausea Vomiting Increased salivation Dyspepsia Anorexia Abdominal pain	3% 3% 2% 2% 1% 1% 1%	2% 1% 2% 2% 2% 0% 0%	2% 2% 3% 1% 3% 1% 1%
Respiratory Rhinitis Coughing	3% 1%	1% 1%	3% 1%
Special Senses Abnormal vision	2%	0%	1%
Cardiovascular Tachycardia	1%	2%	0%
Other Fatigue	2%	1%	1%

¹ Events reported by at least 1% of patients treated with RISPERDAL[®] are rounded to the nearest %.

Adverse Reactions During Long-Term Treatment

Long-term clinical trials with RISPERDAL[®] were carried out in 1235 chronic schizophrenic patients, with 671 patients receiving the drug for at least one year. The pattern of adverse events observed in patients receiving RISPERDAL[®] in long-term clinical trials is consistent with those observed in short-term trials.

Adverse events were collected through spontaneous reporting, open questioning or utilization of the UKU side effect rating scale. Listed (in decreasing order) are those events which developed or showed deterioration during treatment compared to baseline in at least 10% of patients. **Psychic:** asthenia/lassitude/increased fatiguability, concentration difficulties, sleepiness/sedation, reduced duration of sleep, increased duration of sleep, failing memory, increased dream activity, insomnia; **Autonomic:** orthostatic dizziness, constipation, nausea/vomiting, polyuria/polydipsia, palpitations/tachycardia, reduced salivation, accommodation disturbances, increased tendency to sweating, diarrhea, micturition disturbances; **Other:** weight gain, weight loss, amenorrhea, ejaculatory dysfunction, erectile dysfunction, diminished sexual desire, tension headache, headache, increased sexual desire, orgastic dysfunction, pruritus.

Elderly Patients with Severe Dementia

Adverse Events Associated with Discontinuation of Treatment

In the fixed-dose, dose-response study, 95/617 patients discontinued treatment due to an adverse event. The most frequently reported adverse events were somnolence, extrapyramidal symptoms (EPS), and agitation, with somnolence and EPS being dose-related.

Table 1.5: Adverse events leading to discontinuation in trials in elderly patients with dem	entia
---	-------

Adverse Event	Placebo	RISPERDAL®			
	(N=161) %	0.5 mg/day (N=147) %	1 mg/day (N=147) %	2 mg/day (N=162) %	

Somnolence	1.9	0	4.8	6.8
Extrapyramidal symptoms (EPS)	1.2	1.4	3.4	3.7
Agitation	2.5	2	1.4	3.7

Incidence of Adverse Events

Table 1. enumerates adverse events from the fixed-dose, dose-response study that were more frequent in the RISPERDAL[®] groups than in the placebo group and/or were dose-related.

	Placebo	RISPERDAL®			
Body System/ Preferred Term	(N=161) %	0.5 mg/day (N=147) %	1 mg/day (N=147) %	2 mg/day (N=162) %	
Body as a Whole Edema peripheral	6	16	13	18	
Psychiatric Somnolence	8	10	17	27	
Neurological Extrapyramidal symptoms (EPS)	8	7	13	22	
Respiratory Rhinitis Dyspnea	5 1	5 1	6 1	10 5	
Cardiovascular Hypotension Tachycardia	3 1	2 1	3 0	5 2	

Events are rounded to the nearest %.

Other adverse events which occurred in this study with a high incidence but with similar frequencies in the patients treated with RISPERDAL[®] and placebo included injury (28 to 38%), falls (13 to 25%), urinary tract infection (13 to 21%), and purpura (10 to 17%).

In addition, the following adverse drug reactions were reported in six 4- to 12-week, doubleblind, placebo-controlled trials in elderly patients with dementia at a frequency \geq 5% and at least twice the frequency seen in other adult populations: urinary tract infection, peripheral edema, lethargy, and cough.

<u>Cerebrovascular Adverse Events (CVAEs) in Elderly Patients with Dementia</u> In 6 placebo-controlled dementia trials for elderly patients taking RISPERDAL[®] for 4 to 12 weeks within the approved dosage range, the pooled incidence rate of CVAEs was 3%, compared to 1% for age-matched patients taking placebo. Five patients died in the RISPERDAL[®] group (5/1009) versus 1 patient in the placebo group (1/712) (see **INDICATIONS**, **WARNINGS AND PRECAUTIONS** and **DOSAGE AND ADMINISTRATION**).

Bipolar Disorder – Mania

Adverse Events Associated with Discontinuation of Treatment

In the 3-week placebo-controlled trials, a total of 4.2% of patients discontinued from the studies because of an adverse event: 4.1% for placebo, 4.8% for RISPERDAL[®] and 2.8% for haloperidol. The most common adverse event leading to discontinuation was manic reaction: 1.0% for placebo and 1.6% for RISPERDAL[®].

Incidence of Adverse Events

In the 3-week placebo-controlled trials, in which patients received dosages of 1–6 mg/day risperidone, the most commonly observed adverse events associated with the use of RISPERDAL[®] (incidence of \geq 5% and at least twice placebo) included extrapyramidal disorder, hyperkinesia, dystonia and somnolence. Adverse events that occurred in these trials with an incidence of \geq 1% and more frequently in patients treated with risperidone than placebo are shown in Table 1.

Table 1.7: Treatment-emergent adverse events reported in double-blind monotherapy trials in bipolar
disorder (≥1% and more frequent than placebo)

	-	
	PLACEBO	RISPERDAL[®]
Adverse Event System Organ Class	(N=409)	(N=434)
Adverse Event Preferred Term	n (%)	n (%)
Total no. subjects with Emerging Adverse Event	232 (56.7)	305 (70.3)
Central and peripheral nervous system disorders	99 (24.2)	200 (46.1)
Extrapyramidal disorder	25 (6.1)	85 (19.6)
Headache	30 (7.3)	39 (9.0)
Hyperkinesia	10 (2.4)	37 (8.5)
Tremor	15 (3.7)	28 (6.5)
Dizziness	20 (4.9)	24 (5.5)
Dystonia	2 (0.5)	22 (5.1)
Hypertonia	4 (1.0)	16 (3.7)
Muscle contractions involuntary	1 (0.2)	5 (1.2)
Psychiatric disorders	78 (19.1)	103 (23.7)
Somnolence	15 (3.7)	53 (12.2)
Manic reaction	11 (2.7)	13 (3.0)
Gastrointestinal system disorders	63 (15.4)	82 (18.9)
Nausea	4 (1.0)	18 (4.1)
Dyspepsia	9 (2.2)	16 (3.7)
Saliva increased	2 (0.5)	13 (3.0)
Mouth dry	4 (1.0)	5 (1.2)
Body as a whole — general disorders	44 (10.8)	51 (11.8)
Fatigue	3 (0.7)	8 (1.8)
Pain	6 (1.5)	8 (1.8)
Fever	3 (0.7)	6 (1.4)
Asthenia	3 (0.7)	5 (1.2)
Edema	1 (0.2)	5 (1.2)
Respiratory system disorders	30 (7.3)	33 (7.6)
Rhinitis	5 (1.2)	6 (1.4)
Sinusitis	1 (0.2)	6 (1.4)
Skin and appendages disorders	15 (3.7)	23 (5.3)
Acne	0	5 (1.2)
Musculoskeletal system disorders	14 (3.4)	16 (3.7)
Myalgia	7 (1.7)	8 (1.8)
	· · ·	· · ·

Cardiovascular disorders, general	12 (2.9)	14 (3.2)
Hypertension	8 (2.0)	9 (2.1)
Vision disorders	6 (1.5)	11 (2.5)
Vision abnormal	3 (0.7)	8 (1.8)
Heart rate and rhythm disorders	5 (1.2)	10 (2.3)
Tachycardia	2 (0.5)	6 (1.4)
Reproductive disorders, female	5 (2.8)	8 (4.4)
Lactation nonpuerperal	0	5 (2.8)
Liver and biliary system disorders	2 (0.5)	6 (1.4)
SGOT increased	1 (0.2)	5 (1.2)

Note: Incidence is based on the number of subjects, not the number of events.

Note: Incidence for female reproductive disorders is based on the number of female subjects (placebo, N=181; risperidone, N=180).

<u>Suicide</u>

In the 3-week double-blind phase of controlled clinical trials, suicide-related adverse events occurred at an incidence of 0.45% for patients treated with risperidone (2 patients/448) compared to 0 for patients treated with placebo (0 patients/424). Suicide attempt and completed suicide occurred in one patient each.

The incidence of suicide-related adverse events was 0.67% (3 patients/446) during 9 weeks of open-label risperidone treatment. Suicide attempts were reported for two patients and completed suicide occurred in one patient.

Hyperprolactinemia

In controlled clinical trials, patients treated with RISPERDAL[®] had higher prolactin levels than patients treated with placebo or haloperidol. Associated manifestations that occurred in fewer than 1% of patients treated with RISPERDAL[®] during the bipolar clinical trials, which are not listed in Table 1., included ejaculation failure, abnormal sexual function, decreased libido, and impotence.

Extrapyramidal symptoms in bipolar disorder clinical trials

Adverse events related to extrapyramidal symptoms (EPS) were reported more frequently in all clinical trials for bipolar disorder than schizophrenia, regardless of study population demographics, and this may be consistent with a greater susceptibility to EPS-related adverse reactions in bipolar patients that has been observed in clinical practice. The lower mean body weight and body mass index (BMI) of an Indian study population (RIS-IND-2) and a higher mean risperidone dose may have contributed to a higher incidence of EPS-related AEs in this trial (45%, mean modal dose 5.6 mg/day; mean modal dose is the average of individual subjects' most frequent daily dose) compared to the U.S (36.6%, mean modal dose 4.0 mg/day) and international (31.2%, mean modal dose 4.2 mg/day) trials. EPS-related adverse events in all studies were usually mild, dose-related and reversible upon dose reduction and/or administration of antiparkinsonian medication.

Other Clinical Trial Adverse Drug Reactions Reported with Paliperidone and Risperidone

Paliperidone is the active metabolite of risperidone. Therefore, the adverse reaction profiles of both the oral and injectable formulations of paliperidone are relevant to one another and, also, to risperidone. In addition to the above adverse reactions, the following adverse reactions,

classified using MedDRA terminology, have been noted with the use of paliperidone and /or risperidone products and can be expected to occur with both the oral and injectable formulations of risperidone. The following ADRs were reported with risperidone and/or paliperidone by < 1% of RISPERDAL[®]-treated subjects in the pooled clinical trial database.

General disorders and administration site conditions

Body temperature decreased, Chills, Discomfort, Drug withdrawal syndrome, Face edema, Malaise, Peripheral coldness, Thirst

Blood and lymphatic system disorders

Eosinophil count increased, Haematocrit decreased, Neutropenia, White blood cell count decreased

Cardiac disorders

Atrioventricular block, Bradycardia, Conduction disorder, Electrocardiogram abnormal, Electrocardiogram QT prolonged, Sinus arrhythmia

Ear and labyrinth disorders

Tinnitus, Vertigo

Endocrine disorders

Glucose urine present, Hyperprolactinemia

Eye disorders

Dry eye, Eye rolling, Eyelid margin crusting, Glaucoma, Lacrimation increased, Ocular hyperaemia

Gastrointestinal disorders

Cheilitis, Fecal incontinence, Flatulence, Gastroenteritis, Swollen tongue

Hepatobiliary disorders

Gamma-glutamyltransferase increased, Hepatic enzyme increased, Transaminases increased

Infections and infestations

Acarodermatitis, Bronchitis, Cystitis, Ear infection, Eye infection, Infection, Localized infection, Onychomycosis, Respiratory tract infection, Tonsillitis, Viral infection

Injury, poisoning and procedural complications

Procedural pain

Metabolism and nutrition disorders

Anorexia, Blood cholesterol increased, Blood triglycerides increased, Hyperglycemia, Polydipsia, Weight decreased

Musculoskeletal and connective tissue disorders

Joint stiffness, Muscular weakness, Rhabdomyolysis

Nervous system disorders

Cerebrovascular disorder, Convulsion (includes Grand mal convulsion), Coordination abnormal, Diabetic coma, Hypoesthesia, Loss of consciousness, Paresthesia, Psychomotor hyperactivity, Tardive dyskinesia, Unresponsive to stimuli

Psychiatric disorders

Blunted affect, Depression, Libido decreased, Nightmare, Sleep disorder

Renal and urinary disorders

Dysuria

Reproductive system and breast disorders

Amenorrhea, Breast discharge, Ejaculation disorder, Gynecomastia, Menstrual disorder (includes Menstruation irregular, Oligomenorrhea), Sexual dysfunction, Vaginal discharge

Respiratory, thoracic and mediastinal disorders

Dysphonia, Hyperventilation, Pneumonia aspiration, Rales, Respiratory disorder, Respiratory tract congestion, Wheezing

Skin and subcutaneous tissue disorders

Eczema, Skin discolouration, Skin disorder, Skin lesion

Vascular disorders

Flushing

8.2 Abnormal Laboratory Findings: Hematologic, Clinical Chemistry and Other Quantitative Data

In one study in which testosterone levels were measured, testosterone decreased below the normal range in 6 out of 85 patients.

8.3 Post-Market Adverse Reactions

Adverse events first identified during post-market experience with risperidone are included in Table 1.8. In Table 1.8, ADRs are presented by frequency category based on spontaneous reporting rates according to the following convention:

≥ 1/10
≥ 1/100 and < 1/10
≥ 1/1000 and < 1/100
≥ 1/10000 and < 1/1000
< 1/10000, including isolated reports
Cannot be estimated from the available data

 Table 1.8: Adverse Drug Reactions Identified During Post-marketing Experience with Risperidone and/or Paliperidone by Frequency Category Estimated from Spontaneous Reporting Rates with Risperidone

 Blood and Lymphatic Disorders

 Very rare
 Thrombocytopenia

 Immune System Disorders

 Rare
 Anaphylactic reaction

Endocrine Disorders				
Very rare	Inappropriate antidiuretic hormone secretion			
Metabolism and Nutrition Disorders				
Rare	Hyperinsulinemia			
Very rare	Diabetes mellitus, Diabetic ketoacidosis, Hypoglycemia, Water intoxication			
Psychiatric Disorders				
Very rare	Catatonia, Mania			
Nervous System Disorde	rs			
Very rare	Dysgeusia			
Eye Disorders				
Very rare	Floppy iris syndrome (intraoperative)			
Cardiac Disorders				
Very rare	Atrial fibrillation			
Vascular Disorders				
Very rare	Deep vein thrombosis, Pulmonary embolism			
Respiratory, Thoracic, an	nd Mediastinal Disorders			
Very rare	Sleep apnea syndrome			
Gastrointestinal Disorder	rs			
Very rare	Pancreatitis, Ileus			
Hepatobiliary Disorders				
Very rare	Jaundice			
Skin and Subcutaneous ⁻	Tissue Disorders			
Very rare	Alopecia, Angioedema, Stevens-Johnson syndrome/Toxic epidermal necrolysis			
Renal and Urinary Disord	lers			
Very rare	Urinary retention			
Pregnancy Puerperium a	nd Perinatal Conditions			
Very rare	Drug withdrawal syndrome neonatal			
Reproductive System and	d Breast Disorders			
Very rare	Priapism			
General Disorders				
Very rare	Hypothermia			

Adverse events reported since market introduction of RISPERDAL[®], which were temporally (but not necessarily causally) related to RISPERDAL[®] therapy, include the following: angioedema, skin manifestations of allergy, systemic manifestations of allergy including a case of anaphylactic shock, neuroleptic malignant syndrome, body temperature dysregulation, apnea, atrial fibrillation, benign pituitary adenomas, intestinal obstruction, Parkinson's disease aggravated, and cerebrovascular adverse events, such as strokes (cerebrovascular accident), and transient ischemic attacks, including some fatalities.

Hyperglycemia and exacerbation of pre-existing diabetes have been reported during RISPERDAL[®] treatment (see **WARNINGS AND PRECAUTIONS, Endocrine and Metabolism**).

As with other neuroleptics, sudden death, torsades de pointes, ventricular tachycardia, arrhythmia, cardiopulmonary arrest and QT prolongation have been reported during RISPERDAL[®] treatment. Many of the patients had pre-existing cardiovascular disease, were on concomitant medications known to prolong the QT interval, had risk factors for QT prolongation,

took an overdose of risperidone, and/or were morbidly obese. Very rarely, QT prolongation has been reported in the absence of confounding factors.

Significant weight gain has been reported in both clinical trials and post-marketing (see **WARNINGS AND PRECAUTIONS, Endocrine and Metabolism**).

In clinical trial and/or post-marketing experience, events of leukopenia/neutropenia have been reported temporally related to antipsychotic agents, including RISPERDAL[®]. Granulocytopenia and agranulocytosis have also been reported (see **WARNINGS AND PRECAUTIONS**, **Hematologic**).

In post-marketing experience, drug withdrawal syndrome neonatal has been reported very rarely.

Atypical antipsychotic drugs, such as risperidone, have been associated with cases of sleep apnea, with or without concomitant weight gain. In patients who have a history of, or that are at risk of, sleep apnea, RISPERDAL[®] should be prescribed with caution.

Risks of somnambulism (sleep walking) and sleep-related eating disorder have been associated with the use of atypical antipsychotics including RISPERDAL[®].

9 DRUG INTERACTIONS

9.1 Overview

Centrally-acting Drugs and Alcohol

Given the primary central nervous system effects of RISPERDAL[®], caution should be used when it is taken in combination with other centrally acting drugs and alcohol.

Levodopa and Dopamine Agonists

RISPERDAL[®] may antagonize the effects of levodopa and dopamine agonists.

Drugs with Hypotensive Effects

Because of its potential for inducing hypotension, RISPERDAL[®] may enhance the hypotensive effects of other therapeutic agents.

Clinically significant hypotension has been observed post-marketing with concomitant use of risperidone and antihypertensive medications.

<u>Drugs Known to Prolong the QT interval</u> Caution is advised when prescribing RISPERDAL[®] with drugs known to prolong the QT interval.

9.2 Drug-Drug Interactions

Risperidone is mainly metabolized through CYP2D6, and to a lesser extent through CYP3A4. Both risperidone and its active metabolite 9-hydroxyrisperidone are substrates of P-glycoprotein (P-gp). Substances that modify CYP2D6 activity, or substances strongly inhibiting or inducing CYP3A4 and/or P-gp activity, may influence the pharmacokinetics of the risperidone active antipsychotic fraction.

Strong CYP2D6 Inhibitors

Co-administration of RISPERDAL[®] with a strong CYP2D6 inhibitor may increase the plasma concentrations of risperidone, but less so of the active antipsychotic fraction (risperidone and 9-hydroxyrisperidone combined). Higher doses of a strong CYP2D6 inhibitor may elevate concentrations of the risperidone active antipsychotic fraction (e.g., paroxetine, see below). When concomitant paroxetine or another strong CYP2D6 inhibitor, especially at higher doses, is initiated or discontinued, the physician should re-evaluate the dosing of RISPERDAL[®].

CYP3A4 and/or P-gp Inhibitors

Coadministration of RISPERDAL[®] with a strong CYP3A4 and/or P-gp inhibitor may substantially elevate plasma concentrations of the risperidone active antipsychotic fraction. When concomitant itraconazole or another strong CYP3A4 and/or P-gp inhibitor is initiated or discontinued, the physician should re-evaluate the dosing of RISPERDAL[®].

CYP3A4 and/or P-gp Inducers

Co-administration of RISPERDAL[®] with a strong CYP3A4 and/or P-gp inducer may decrease the plasma concentrations of the risperidone active antipsychotic fraction. When concomitant carbamazepine or another strong CYP3A4 and/or P-gp inducer is initiated or discontinued, the physician should re-evaluate the dosing of RISPERDAL[®].

Highly Protein-bound Drugs

When RISPERDAL[®] is taken together with highly protein-bound drugs, there is no clinically relevant displacement of either drug from the plasma proteins.

When using concomitant medication, the corresponding label should be consulted for information on the route of metabolism and the possible need to adjust dosages.

Concomitant Use with Furosemide

See **WARNINGS AND PRECAUTIONS**, **Special Populations** regarding increased mortality in elderly patients with dementia concomitantly receiving furosemide.

The Effect of Other Drugs on the Metabolism of Risperidone *SSRIs and Tricyclic Antidepressants*

Fluoxetine

Fluoxetine, a strong CYP 2D6 inhibitor, increases the plasma concentration of risperidone but less so of risperidone and 9-hydroxyrisperidone combined. Pharmacokinetic interaction with fluoxetine was examined in a study which measured steady-state plasma levels of risperidone and its metabolites before and following 3 weeks of co-treatment with fluoxetine (n=10). The addition of fluoxetine resulted in about a 2- to 3-fold increase in peak and AUC levels of risperidone and 9-hydroxyrisperidone combined. When concomitant fluoxetine is initiated or discontinued, the physician should re-evaluate the dosing of RISPERDAL[®].

Paroxetine

Paroxetine, a strong CYP 2D6 inhibitor, increases the plasma concentration of risperidone but, at dosages up to 20 mg/day, less so of risperidone and 9-hydroxyrisperidone combined. However, higher doses of paroxetine may elevate concentrations of the risperidone active antipsychotic fraction. Pharmacokinetic interaction with paroxetine was examined in a study which measured steady-state plasma levels of risperidone and its metabolites before and following 4 weeks of co-treatment with paroxetine (n=10). After 4 weeks of paroxetine treatment, the sum of the concentrations of risperidone and 9-hydroxyrisperidone increased significantly by 45% over baseline. When concomitant paroxetine is initiated or discontinued, the physician should re-evaluate the dosing of RISPERDAL[®].

Tricyclic antidepressants

Tricyclic antidepressants may increase the plasma concentrations of risperidone but not those of the active antipsychotic fraction. Amitriptyline does not affect the pharmacokinetics of risperidone or the active antipsychotic fraction.

<u>Sertraline</u>

Sertraline, a weak inhibitor of CYP2D6, and fluvoxamine, a weak inhibitor of CYP3A4, at dosages up to 100 mg/day are not associated with clinically significant changes in concentrations of the risperidone active antipsychotic fraction. However, doses higher than 100 mg/day of sertraline or fluvoxamine may elevate concentrations of the risperidone active antipsychotic fraction.

Antibacterials

<u>Erythromycin</u>

Erythromycin, a moderate CYP 3A4 inhibitor, did not change the pharmacokinetics of risperidone or risperidone and 9-hydroxyrisperidone combined. Risperidone was administered as a single dose of 1 mg with multiple doses of erythromycin (500 mg q.i.d.) in healthy volunteers (n=18).

<u>Rifampicin</u>

Rifampicin, a strong CYP3A4 inducer and a P-gp inducer, decreased the plasma concentrations of the active antipsychotic fraction.

Anticholinesterases

Galantamine and Donepezil

Galantamine (n=15) and donepezil (n=24), both CYP2D6 and CYP3A4 substrates, did not show an effect on the pharmacokinetics of risperidone or risperidone and 9-hydroxyrisperidone combined. Galantamine 12 mg o.d. was co-administered with risperidone 0.5 mg o.d. in healthy elderly volunteers. Donepezil 5 mg o.d. was co-administered with risperidone 0.5 mg b.i.d. in healthy male volunteers.

Antiepileptics

Carbamazepine and Other CYP 3A4 Enzyme Inducers

Carbamazepine, a strong CYP3A4 inducer and a P-gp inducer, has been shown to decrease substantially the plasma levels of risperidone and its active metabolite, 9-hydroxyrisperidone (n=11).

<u>Topiramate</u>

Healthy Volunteers: A drug-drug interaction study between risperidone and topiramate was conducted in 12 healthy volunteers (6 males, 6 females), ages 28–40 years, with single-dose administration of risperidone (2 mg) and multiple doses of topiramate (titrated up to 200 mg/day). In the presence of topiramate, systemic exposure of risperidone and 9-hydroxyrisperidone combined was reduced such that mean AUC_{0-∞} was 11% lower and mean C_{max} was statistically significantly (18%) lower. In the presence of topiramate, systemic exposure of risperidone was statistically significantly reduced such that mean C_{max} and AUC_{0-∞} were 29% and 23% lower, respectively. The pharmacokinetics of 9-hydroxyrisperidone were unaffected. The effects of a single dose (2 mg/day) of risperidone on the pharmacokinetics of

multiple doses of topiramate have not been studied.

Patients with Bipolar Disorder: A drug-drug interaction study conducted in 52 patients with various types of bipolar disorder (24 males, 28 females), ages 19-56 years, evaluated the steady-state pharmacokinetics of risperidone and topiramate when administered concomitantly. Eligible subjects were stabilized on a risperidone dose of 1–6 mg/day for 2 to 3 weeks. Topiramate was then titrated up to escalating doses of 100, 250 and 400 mg/day along with risperidone for up to 6 weeks. Risperidone was then tapered and discontinued over 4 weeks while maintaining topiramate (up to 400 mg/day). There was a statistically significant reduction in risperidone systemic exposure (16% and 33% for AUC₁₂ and 13% and 34% for C_{max} at the 250 and 400 mg/day doses, respectively). Minimal alterations were observed in the pharmacokinetics of risperidone and 9-hydroxyrisperidone combined and of 9hydroxyrisperidone. Topiramate systemic exposure was slightly reduced (12.5% for mean Cmax and 11% for mean AUC₁₂) in the presence of risperidone, which achieved statistical significance. There were no clinically significant changes in the systemic exposure of risperidone and 9-hydroxyrisperidone combined or of topiramate. The effects of higher doses of topiramate (>400 mg/day) are unknown. Therefore, if combination therapy is chosen, patients receiving both risperidone and topiramate should be closely monitored.

Antifungals

<u>Itraconazole</u>

Itraconazole, a strong CYP3A4 inhibitor and a P-gp inhibitor, at a dosage of 200 mg/day increased the plasma concentrations of the active antipsychotic fraction by about 70%, at risperidone doses of 2 to 8 mg/day.

Ketoconazole

Ketoconazole, a strong CYP3A4 inhibitor and a P-gp inhibitor, at a dosage of 200 mg/day increased the plasma concentrations of risperidone and decreased the plasma concentrations of 9-hydroxyrisperidone.

Antipsychotics

Phenothiazines

Phenothiazines may increase the plasma concentrations of risperidone but not those of the active antipsychotic fraction.

Clozapine

Chronic administration of clozapine with risperidone may decrease the clearance of risperidone.

Antivirals

Protease inhibitors

No formal study data are available; however, since ritonavir is a strong CYP3A4 inhibitor and a weak CYP2D6 inhibitor, ritonavir and ritonavir-boosted protease inhibitors potentially raise concentrations of the risperidone active antipsychotic fraction.

Beta-Blockers

Some beta-blockers may increase the plasma concentrations of risperidone but not those of the active antipsychotic fraction.

Calcium Channel Blockers

<u>Verapamil</u>

A moderate inhibitor of CYP3A4 and an inhibitor of P-gp, increases the plasma concentration of risperidone and the active antipsychotic fraction.

Gastrointestinal Drugs

H₂-receptor antagonists (Cimetidine and Ranitidine)

Risperidone was administered as a single dose of 1 mg with multiple doses of either cimetidine (400 mg b.i.d.) or ranitidine (150 mg b.i.d.), both weak inhibitors of CYP2D6 and CYP3A4, in healthy young adult volunteers (n=12). The effect of the drug interaction of cimetidine and ranitidine on risperidone and 9-hydroxyrisperidone combined was minimal.

Effects of Risperidone on the Metabolism of Other Drugs

Aripiprazole

A CYP2D6 and CYP3A4 substrate; Risperidone tablets did not affect the pharmacokinetics of the sum of aripiprazole and its active metabolite, dehydroaripiprazole.

<u>Lithium</u>

RISPERDAL[®] (3 mg b.i.d.) did not show an effect on the pharmacokinetics of lithium (400, 450 or 560 mg b.i.d.) (n=13).

<u>Valproate</u>

RISPERDAL[®] (4 mg o.d.) did not show an effect on the pharmacokinetics of valproate (1000 mg/day) (n=9). However, more subjects reported adverse events with the risperidone-valproate therapy compared to the placebo-valproate group in the clinical trial.

<u>Digoxin</u>

The effect of RISPERDAL[®] (0.5 mg/day administered b.i.d.) on the steady-state plasma concentrations of digoxin (0.125 mg/day) was examined in a double-blind, two-way, crossover trial in healthy elderly volunteers (median age 68 years, range 61 to 75 years, n=19). RISPERDAL[®] did not affect the steady-state pharmacokinetics of digoxin, and concurrent administration of the two drugs was well tolerated.

In vitro studies, in which risperidone was given in the presence of various, highly protein-bound agents, indicated that clinically relevant changes in protein binding would not occur either for RISPERDAL[®] or for any of the drugs tested.

Psychostimulants

The combined use of psychostimulants (e.g. methylphenidate) with risperidone can lead to the emergence of extrapyramidal symptoms upon change of either or both treatments (see **WARNINGS AND PRECAUTIONS**, **Neurologic**).

9.3 Drug-Food Interactions

RISPERDAL[®] oral solution is compatible with the following beverages: water, coffee, orange juice and low-fat milk. However, it is not compatible with cola or tea. Also see **DOSAGE AND ADMINISTRATION**.

Food does not affect the absorption of RISPERDAL[®].

9.4 Drug-Herb Interactions

Interactions with herbal products have not been established.

9.5 Drug-Laboratory Test Interactions

Interactions with laboratory tests have not been established.

9.6 Drug-Lifestyle Interactions

Centrally-acting Drugs and Alcohol

Given the primary central nervous system effects of RISPERDAL[®], caution should be used when it is taken in combination with other centrally acting drugs and alcohol.

10 ACTION AND CLINICAL PHARMACOLOGY

10.1 Mechanism of Action

Risperidone, a benzisoxazole derivative, is a novel antipsychotic drug which binds with high affinity to serotonin type 2 (5-HT₂), dopamine type 2 (D₂), and α_1 -adrenergic receptors. Risperidone binds with a lower affinity to the α_2 -adrenergic and histamine H₁ receptors. Risperidone does not bind to dopamine D₁ receptors and has no affinity (when tested at concentrations >10⁻⁵ M) for muscarinic cholinergic receptors. Due to the lack of muscarinic receptor binding, risperidone is not expected to produce anticholinergic adverse effects.

Receptor occupancy was also demonstrated *in vivo* in humans. Using positron emission tomography, risperidone was shown to block both 5-HT_{2A} and dopamine D₂ receptors in three healthy volunteers. Although risperidone is a potent D₂ antagonist, which is considered to improve the positive symptoms of schizophrenia, it causes less depression of motor activity and induction of catalepsy in animal models than classical antipsychotics. Risperidone has also been found to be one of the most potent known antagonists of 5-HT_{2A} (cloned human receptor); 5-HT_{2A} antagonism has been shown to reverse deficits in several *in vivo* animal models predictive of novel antipsychotic activity (PCP-induced social deficit, microdialysis assessment of dopamine output in prefrontal cortex, glutamate antagonist-induced hyperlocomotion). Balanced central serotonin and dopamine antagonism may reduce extrapyramidal side-effect liability.

10.2 Pharmacokinetics

Absorption

Risperidone was well absorbed after oral administration, had high bioavailability, and showed dose-proportionality in the therapeutic dose range, although inter-individual plasma concentrations varied considerably. Mean peak plasma concentrations of risperidone and 9-hydroxyrisperidone were reached at about 1 hour and 3 hours, respectively, after drug administration. Food did not affect the extent of absorption; thus, risperidone can be given with or without meals.

Distribution

Risperidone is rapidly distributed. The volume of distribution is 1–2 L/kg. Steady-state concentrations of risperidone and 9-hydroxyrisperidone were reached within 1–2 days and 5–6 days, respectively. In plasma, risperidone is bound to albumin and alpha₁-acid glycoprotein (AGP). The plasma protein binding of risperidone is approximately 88%, that of the metabolite 77%.

Metabolism

Risperidone is extensively metabolized in the liver by CYP 2D6 to a major active metabolite, 9hydroxyrisperidone, which appears approximately equi-effective with risperidone with respect to receptor-binding activity (a second minor pathway is N-dealkylation). Consequently, the clinical effect of the drug likely results from the combined concentrations of risperidone plus 9hydroxyrisperidone. The hydroxylation of risperidone is dependent upon debrisoquine 4hydroxylase, i.e., the metabolism of risperidone is sensitive to the debrisoquine hydroxylation type genetic polymorphism. Consequently, the concentrations of parent drug and active metabolite differ substantially in extensive and poor metabolizers. However, the concentration of risperidone and 9-hydroxyrisperidone combined did not differ substantially between extensive and poor metabolizers, and elimination half-lives were similar in all subjects (approximately 20 to 24 hours).

Excretion

One week after administration, 70% of the dose is excreted in the urine and 14% in the faeces. In urine, risperidone plus 9-hydroxyrisperidone represents 35–45% of the dose. The remainder is inactive metabolites.

Special Populations and Conditions

Table 1. summarizes the pharmacokinetic parameters observed in various subpopulations:

Table 1.9: Median pharmacokinetic parameters of risperidone and 9-hydroxyrisperidone combined following
a single, 1 mg oral dose of risperidone in different patient populations

Parameters	Young	Elderly	Liver disease	Renal disease	
				Moderate	Severe
Ν	8	12	8	7	7
age (yr)	30	69	51	57	52
range	25–35	65–78	35–73	34–68	29–66
T _{max} , h	2	1.5	1	1	2
C _{max} , ng/mL	9.1	10.2	8.5	13	13.3
t ₂ , h	17	23	16	25	29
AUC₀-∞, ng.h/mL	132	189	145	272	417
Cl _{ren} , mL/min/1.73 m ²	55	41	57	17	9.5
risperidone, % unbound	16	14	22	14	16
Cl _{oral,} mL/min	127	89	119	61	40

N: number of subjects

T_{max}: time to peak plasma concentration

 C_{max} : peak plasma concentration

t₂: elimination half-life

 $\overline{AUC}_{0-\infty}$: area under plasma concentration time curve

Cl_{ren}: renal clearance

Cl_{oral}: oral clearance

The results indicate that a 1 mg dose of risperidone produced modest pharmacokinetic changes in elderly subjects, including reduced clearance of the active antipsychotic fraction by about 30%. In patients with impaired liver function, the unbound fraction of risperidone was increased by about 35% due to diminished concentrations of both α_1 -AGP and albumin. In patients with impaired renal function, the changes were substantial; C_{max} and AUC of risperidone and 9hydroxyrisperidone combined were increased by about 40% and 160% respectively, half-life was prolonged by about 60% and clearance decreased by about 60%.

Plasma Levels in Patients with Severe Dementia

The plasma levels of risperidone and its major metabolite, 9-hydroxyrisperidone, were determined at steady state. Blood samples were obtained from 85% of all trial patients receiving risperidone. Blood samples were drawn prior to the morning dose. Thus, the plasma levels shown in Table 1.10 represent trough levels.

Median trough plasma levels of risperidone and 9-hydroxyrisperidone combined at steady state in patients with severe dementia

Dose (mg/day) (b.i.d. dosing)	Median trough plasma levels (ng/mL)
0.5	5.8
1.0	14.3
2.0	24.0

The plasma concentration of risperidone and 9-hydroxyrisperidone combined was dose proportional over the dosing range of 0.5 to 2 mg daily dose (0.25 to 1 mg b.i.d.).

11 STORAGE, STABILITY AND DISPOSAL

RISPERDAL[®] oral solution should be stored between 15 – 30°C. Protect from light and freezing.

RISPERDAL[®] should be kept out of the sight and reach of children.

12 SPECIAL HANDLING INSTRUCTIONS

Not applicable.

PART II: SCIENTIFIC INFORMATION

13 PHARMACEUTICAL INFORMATION

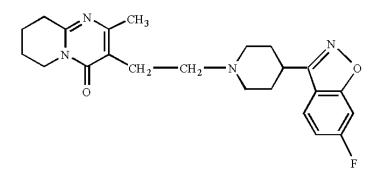
Drug Substance

Proper name: risperidone

Chemical name: 3-[2-[4-(6-fluoro-1,2-benzisoxazol-3-yl)-1-piperidinyl]ethyl]-6,7,8,9-tetrahydro-2-methyl-4H-pyrido[1,2-a]pyrimidin-4-one

Molecular formula and molecular mass: C₂₃H₂₇FN₄O₂; 410.49

Structural formula:



Physicochemical properties: Risperidone is a white or almost white powder. It is practically insoluble in water (pH=8.7), freely soluble in dichloromethane, and soluble in methanol and 0.1N HCI.

Ionization Constant:	рКа ₁ = 8.24 рКа ₂ = 3.11
Partition Coefficient:	log P = 3.04
Melting Point:	169 - 173ºC

14 CLINICAL TRIALS

Schizophrenia

Short-Term Clinical Trials

The efficacy of RISPERDAL[®] in the management of the manifestations of schizophrenia was established in three well-controlled, short-term (6- to 8-week), double-blind clinical trials of psychotic inpatients who met the DSM-III-R criteria of schizophrenia.

Psychiatric signs and symptoms were assessed according to the following rating scales: PANSS (Positive and Negative Syndrome Scale) total score and positive and negative subscales, BPRS (Brief Psychiatric Rating Scale) total score and psychosis cluster (conceptual disorganization, hallucinatory behaviour, suspiciousness, and unusual thought content), CGI-S (Clinical Global Impression - Severity of Illness) and SANS (Scale for Assessing Negative Symptoms).

The results of the trials follow:

A 6-week, double-blind, flexible-dose trial (N=160) compared RISPERDAL[®] up to 10 mg per day with haloperidol up to 20 mg per day or placebo. The mean daily dose of RISPERDAL[®] was 7.8 mg at endpoint. RISPERDAL[®] was statistically significantly superior to placebo on the BPRS total score and psychosis cluster, as well as on the SANS and CGI-S.

An 8-week, double-blind, fixed-dose trial (N=1356) compared 5 doses of RISPERDAL[®] (1, 4, 8, 12 and 16 mg per day) with haloperidol 10 mg per day or placebo. The higher doses generally produced better results than the 1 mg dose. On the PANSS total score and negative subscale, as well as on the BPRS total score, a bell-shaped dose response relationship was established with optimal therapeutic responses occurring at the 4 mg and 8 mg doses. On the PANSS positive subscale and BPRS psychosis cluster, the dose-response relationship was linear (i.e., increasing doses produced increasing efficacy).

An 8-week, double-blind, fixed-dose trial (N=513) compared 4 doses of RISPERDAL[®] (2, 6, 10 or 16 mg per day) with haloperidol 20 mg per day or placebo. RISPERDAL[®] was statistically significantly superior to placebo on all scales measured (PANSS total score and positive and negative subscales, BPRS total score and psychosis cluster and CGI-S), although the difference between the 2 mg daily dose and placebo did not reach statistical significance in each case. The most consistent response on all measures was seen with the 6 mg per day dose, and there was no indication that the larger doses provided greater benefits.

The efficacy and safety of once-daily RISPERDAL[®] were established in a 4-week, placebocontrolled trial. Inpatients (N=246) who met the DSM-IV criteria of schizophrenia received fixed doses of RISPERDAL[®], 4 or 8 mg per day, or placebo. Both RISPERDAL[®] groups were superior to placebo on several measures, including 'clinical response' (≥20% reduction in PANSS total score), PANSS total score and the BPRS psychosis cluster (derived from PANSS). Patients receiving 8 mg per day RISPERDAL[®] did generally better than those receiving the 4 mg per day dose.

In all studies, parkinsonian adverse events were mild but dose related. RISPERDAL[®] elevated serum prolactin levels. Due to the α_1 -adrenergic blocking activity, orthostatic hypotension with compensatory tachycardia was also observed.

Long-Term Clinical Trials

Long-term efficacy and safety of RISPERDAL[®] were demonstrated in a double-blind, randomized, parallel-group trial (N=365) (duration 1 to 2 years) which compared time to relapse during maintenance treatment with RISPERDAL[®] (1-8 mg/day, mean = 5 mg/day) and haloperidol (2.5-20 mg/day, mean = 8 mg/day) in chronic patients who met the DSM-IV criteria of schizophrenia or schizoaffective disorder and had been stable for at least one month. There was a statistically significant difference between the RISPERDAL[®] and the haloperidol treatment groups for distribution of time to relapse (mean = 452 days vs. 391 days).

The pattern of adverse events observed in patients receiving RISPERDAL[®] in long-term clinical trials is consistent with those observed in short-term trials.

Elderly Patients with Severe Dementia

The effect of RISPERDAL[®] upon the management of behavioural disturbances in geriatric patients with severe dementia was evaluated in two well-controlled clinical trials. The first study was a fixed-dose, dose-response study in which RISPERDAL[®], at daily doses of 0.5, 1.0 and 2.0 mg per day, was compared to placebo (N=617). The second study was a flexible-dose study in which RISPERDAL[®] was compared to haloperidol and placebo (N=344). The duration of the studies was 12 weeks. In both studies, patients had to meet the DSM-IV criteria for Alzheimer's and/or vascular dementia. The scales used to assess symptomatic efficacy included the BEHAVE-AD (Behavioural Pathology in Alzheimer's Disease Rating Scale), the CMAI (Cohen-Mansfield Agitation Inventory) and the CGI-C (Clinical Global Impression-Change). Potential extrapyramidal adverse events were assessed by the ESRS (Extrapyramidal Symptom Rating Scale).

In the fixed-dose study, 73%, 16% and 12% of patients were diagnosed with Alzheimer's, vascular and mixed dementia, respectively. At baseline, the MMSE (Mini-Mental State Examination) scores ranged from 6.0 to 7.8, and more than 95% of patients were at least at stage 6 on the FAST (Functional Assessment Staging). The median ages of the patients treated with RISPERDAL[®] ranged from 82 to 84 years with an overall range of 60 to 105 years. RISPERDAL[®], 1.0 and 2.0 mg per day, given b.i.d., decreased significantly both verbal and physical aggression and psychotic behaviour. The differences between the 0.5 mg dose and placebo did not reach statistical significance. The incidence of extrapyramidal adverse events was significantly higher with RISPERDAL[®], 2.0 mg per day, than with placebo. The difference between RISPERDAL[®] 0.5 mg and 1.0 mg per day and placebo was not significant.

In the flexible-dose study, 67%, 26% and 7% of patients were diagnosed with Alzheimer's, vascular and mixed dementia, respectively. At baseline, the MMSE scores ranged from 7.9 to 8.8, and 61% and 31% of patients were at stage 6 and stage 7 on the FAST, respectively. The median age of the patients treated with RISPERDAL[®] was 81 years (range 68 to 97 years).

RISPERDAL[®], at a mean endpoint dose of 1.1 mg per day, given b.i.d., decreased significantly aggressive behaviour but not psychosis. ESRS scores, assessing extrapyramidal symptoms, were similar in patients treated with RISPERDAL[®] and placebo.

RISPERDAL[®] had no effect on any of the other behaviours assessed by the BEHAVE-AD, namely activity disturbances, anxieties and phobias, or affective disturbances. Furthermore, the drug had no effect on either the MMSE scores or the FAST.

Bipolar Disorder – Mania

The efficacy of RISPERDAL[®] in the acute treatment of manic episodes associated with Bipolar I disorder was demonstrated in 3 double-blind, placebo-controlled monotherapy trials. The trials included initially hospitalized patients who met the DSM-IV criteria for Bipolar I disorder with manic episodes (with or without psychotic features).

In all 3 trials, patients were randomized to placebo (n=409) or risperidone (n=434). One of the trials also included a group of patients treated with haloperidol (n=144). All 3 studies were 3 weeks in duration.

Flexible dosages of 1 mg to 6 mg/day were studied in these trials. Patients received an initial dose of 2 or 3 mg RISPERDAL[®] on Day 1, after which the dosage could be increased or decreased by 1 mg/day, based on the patient's response and tolerability. The primary rating instrument for assessing manic symptoms was the Young Mania Rating Scale (YMRS) and the

primary outcome was the change from baseline in total YMRS score at the Week 3 endpoint (LOCF).

- At a flexible dosage range of 1-6 mg/day, the 3 trials demonstrated that RISPERDAL[®] was statistically significantly superior to placebo in reducing manic symptoms as measured by the primary outcome, mean change in total YMRS score from baseline to endpoint (LOCF) over 3 weeks (p<0.001).
- In general, secondary efficacy outcomes were consistent with the primary outcome. The
 percentage of patients with a decrease of ≥50% in total YMRS score from baseline to
 endpoint (3 weeks, LOCF) was significantly higher for RISPERDAL[®] than for placebo in all
 studies.

15 MICROBIOLOGY

Not applicable.

16 NON-CLINICAL TOXICOLOGY

Acute Toxicity

Table 2.1: LD ₅₀ values for risperidone,	14 days after administration
---	------------------------------

Route	Species	Number and Sex of Animals	LD₅₀ in mg/kg (limits)
ORAL	Mice	90M 90F	82 (73-92) 63 (56-71)
	Rats	60M	113 (82-157)
		60F	57 (39-83)
	Dogs	32M&F	18 (14-24)
		2M	>10
INTRAVENOUS	Mice	60M	30 (26-33)
	Rats	70F 70M	27 (23-31) 34 (31-38)
		70F	35 (32-39)
	Dogs	20M	14 (11-18)
		20F	18 (14-24)
SUBCUTANEOUS	Rats	60M 60F	172 (132-225) 98 (59-162)

In acute toxicity studies, after 14 days of administration to mice, rats and dogs, toxicity was manifested by symptoms such as palpebral ptosis, prostration, catalepsy, sedation, hypothermia, and hypotonia at all doses, and clonic convulsions and loss of righting reflex at near lethal and lethal doses. Occasionally, signs of gastrointestinal disturbance were present. Autopsy occasionally revealed gastric lesions and bleeding in rodents. All survivors recovered within the 14-day observation period.

The acute oral toxicity of 9-hydroxyrisperidone in rats was similar to that of the parent drug.

Subacute Toxicity

Oral Toxicity Study in Wistar Rats (3 months)

Groups of 20 male and 20 female Wistar rats were administered risperidone in the diet at doses of approximately 0, 0.63, 2.5 or 10 mg/100 g food/day. There was no drug-related mortality or effects on behaviour and physical appearance. There was an increase in body weight gain in females (low- and mid-dosed groups), a temporary and transient decrease in body weight gain in males (mid-dosed group), and a persistent decreased body weight gain in both high-dosed groups.

The following changes were observed in serum biochemistry: decreased aspartate aminotransferase in high-dosed males and mid- and high-dosed females; increased cholinesterase in high-dosed males.

In females the weight of the adrenals was decreased. In high-dosed males, the weight of the adrenals was increased and the weight of the kidneys was decreased. The major histological findings at autopsy included stimulation of the mammary gland (mid- and high-dosed male and all treated female rats), decreased glandular development of the uterus with decreased vaginal cornification and epithelial thickness, and inflammatory cell infiltration in the prostate (mid and high doses).

Oral Toxicity in Wistar Rats (3 months + 1 month recovery)

Groups of 10 male and 10 female Wistar rats (complemented with 5 male and 5 female rats in the control group and high-dosed group for a 1-month recovery period) were administered risperidone by gavage at 0 (vehicle), 0.16, 0.63, 2.5 and 10 mg/kg body weight/day. There was no drug-related mortality. The findings were qualitatively similar to those observed in the 3-month study using the dietary route of administration.

Laboratory examination revealed the following changes: a slight increase in hematocrit, hemoglobin and red blood cells (within the normal range); a slight increase, at the borderline of normal limits, in blood urea nitrogen in both males and females at 2.5 and 10 mg/kg body weight; a slight decrease in glucose (females at 10 mg/kg body weight), total protein (males and females at 10 mg/kg body weight), calcium, albumin and triglycerides (mostly within the normal range) at 10 mg/kg body weight in males. Urinalysis showed a slight decrease in specific gravity and creatinine in male and female rats dosed at 2.5 and 10 mg/kg body weight; a slightly increased pH (males and females dosed at 10 mg/kg body weight) and volume (males and females dosed at 2.5 and 10 mg/kg body weight); and increased appearance of bacteria at 10 mg/kg body weight (males and females).

Gross and histopathological examination displayed prolactin-dependent changes similar to those seen in the 3-month study, consisting of mammary gland stimulation, changes in the prostate, and uterine and vaginal changes.

After 1 month of recovery, most of the changes showed reversibility. Mammary gland stimulation was still present in the high-dosed animals.

Oral Toxicity in Beagle Dogs (3 months)

Groups of 4 male and 4 female Beagle dogs were administered risperidone orally in gelatin capsules at 0 (untreated), 0.31, 1.25 and 5 mg/kg body weight/day. All animals survived the 3-month study. Adverse clinical signs included dose-related sedation, miosis, soft faeces and congested conjunctiva. There was a transient decrease of body weight gain in high-dosed dogs during the first half of the study.

Hematological and serum analysis revealed: dose-dependent decrease of hematocrit, hemoglobin and red blood cells (within normal range) in medium- and high-dosed dogs; a dose-related moderate increase in haptoglobin (within the normal range) at all doses; and an increase of cholesterol and phospholipids at the medium and high doses.

Testicular and prostate weights decreased in a dose-related manner. Gross and histopathological examination revealed: increased presence of red blood cells in the spleen red pulp of the high-dosed group; decreased glandular development of the uterus and reduced epithelial thickness of the vagina in all dosed females; an immature aspect of the prostate and incomplete spermatogenesis in mid- and high-dosed male dogs.

Oral Toxicity in Beagle Dogs (3 months + 2 months recovery)

Groups of 6 male Beagle dogs were administered risperidone orally in capsules at 0 (untreated), 0.31, 1.25 and 5 mg/kg body weight/day. Four dogs/group were sacrificed after 3 months and the remaining 2 after 5 months. There was no drug-related mortality and findings were similar to those of the first 3-month study. A dose-related sedation and an initial body weight decrease at all doses were present.

Male dogs were studied in order to establish the effects of risperidone upon male genitalia and assess their reversibility.

Erythrocytic parameters decreased in a dose-related manner; the changes were reversible. Haptoglobin, cholesterol and phospholipid levels increased dose-dependently; the changes were reversible.

At the end of the treatment period only 2 low-dosed dogs ejaculated; at the end of the recovery period 2 low-dosed dogs were normal, 1 out of 2 medium-dosed dogs ejaculated normal sperm and 1 out of 2 high-dosed dogs ejaculated poor quality sperm (reduced sperm motility and concentration). At the end of the treatment period, testosterone levels were dose-dependently reduced. At the end of the recovery period, the levels were still reduced in the 2 high-dosed dogs.

Prostate and testicle weights were dose-dependently decreased and associated with immaturity. At the end of the recovery period, prostate weights remained slightly lower than in control animals. Dose-related increases in liver and spleen weights were reversible.

Chronic Toxicity

Oral Toxicity Study in Wistar Rats (12 months)

Groups of 20 male and 20 female Wistar rats were administered risperidone in the diet at doses of approximately 0, 0.63, 2.5 and 10 mg/100 g food/day. Doses expressed as mg/kg were lower. There was no drug-related mortality. High-dose males and females exhibited decreased weight gain. At 2.5 mg/kg, serum analysis revealed slightly decreased potassium and blood urea nitrogen levels and a slight increase in cholinesterase (within normal limits) in males; and decreased alanine aminotransferase level in females.

In addition to the changed serum variables seen at 2.5 mg/kg, dosing at 10 mg/kg resulted in a markedly decreased body weight gain; and a marginally reduced number of white blood cells and thrombocytes, decreased glucose, decreased urine creatinine and increased urine volume (within normal limits) in males, and decreased glucose, total protein and albumin in females. Most changes were slight.

Histopathology indicated changes in the prostate and mammary glands of medium- and highdosed males and in the uterus, ovaries and mammary glands of all treated females. Mediumand high-dosed males showed diffuse hyperplasia of the pituitary, and in high-dosed males, the zona fasciculata of the adrenals was increased.

Oral Toxicity Study in Beagle Dogs (12 months)

Groups of 4 male and 4 female Beagle dogs were administered risperidone orally via gelatin capsules at doses of 0 (untreated), 0.31, 1.25 and 5 mg/kg body weight/day. All animals survived the 12-month study. At the low dose, the main effects were related to the expected pharmacological action of risperidone, i.e., sedation and an interaction with the endocrine system (male and female genital tract changes). Mid and high dosing produced a slight to moderate toxicity that is similar to that described in the 3-month studies.

Laboratory examination revealed slight anemia during the first 3 months (decreased hematocrit, hemoglobin and red blood cells); dose-dependent moderate increase of haptoglobin, cholesterol and phospholipids; and a slight decrease of potassium (high-dosed group).

Organ weight changes included increases in spleen and pituitary weight and decreases in the weight of testes and prostate. Histopathology examination showed changes in the male and female genital tract, namely prostatic changes (fibrosis and clear basal cells), degenerative changes in the testicles of some dogs, decreased glandular development of the uterus, and the absence of corpora lutea. In addition, an increased number of red blood cells were seen in the spleen.

Reproductive and Developmental Toxicology

Fertility and General Reproductive Performance in Wistar Rats

One hundred and ninety-two Wistar rats were divided into groups of 24 males and 24 females. Risperidone, at approximately 0, 0.31, 1.25 or 5 mg/kg body weight/day was administered orally through the diet to males for a minimum of 60 days prior to and during mating. Females were dosed for a minimum of 14 days prior to mating (with equivalently dosed males) and further during the first part of pregnancy up to day 8. No drug- or dose-related mortalities occurred.

Paternal and maternal effects were responsible for dose-dependent decreased and delayed mating behaviour (all doses), manifested by lower copulation indices, which caused lower pregnancy rates in rats receiving risperidone. However, where copulation occurred, the pregnancy rates were normal.

Fertility Study in Male Wistar Rats

One hundred and ninety-two Wistar rats were divided into groups of 24 males and 24 females. Risperidone, 0 (vehicle), 0.16, 0.63 and 2.5 mg/kg body weight/day was administered by gavage to male rats 60 days prior to and during mating to untreated female rats. No drug-related mortality occurred.

Fertility, gestation and copulation indices and the cohabitation-mating interval were comparable between groups. Litter data were comparable between groups and no teratogenic effects were present. These findings indicate no adverse effects on male fertility.

Fertility Study in Female Wistar Rats

One hundred and forty-four Wistar rats were divided into groups of 12 males and 24 females. Risperidone, 0 (vehicle), 0.16, 0.63 or 2.5 mg/kg body weight/day was administered by gavage to female rats from 14 days prior to mating (with untreated male rats) up to day 8 of pregnancy. All animals survived the study. A dose-related sedation was present in the medium- and highdosed groups.

The cohabitation-mating interval was slightly increased in the low- and medium-dosed groups. The interval was clearly prolonged in the high-dosed group. However, the number of corpora lutea was not affected indicating a normal ovulation rate once ovulation occurred.

Fertility, copulation and pregnancy indices were comparable between groups, and in pregnant females, no adverse effects were observed in the offspring. No teratogenic effects were found.

Embryotoxicity and Teratogenicity Study in Sprague-Dawley Rats

Two Segment II studies were conducted in Sprague-Dawley rats. Groups of 24 female rats received risperidone 0 (vehicle), 0.63, 2.5 or 10 mg/kg body weight/day by gavage from day 6 through day 16 of pregnancy. There was no drug-related mortality.

The weights of the pups of the high-dosed group slightly decreased in one of the studies. Risperidone was not teratogenic at the doses studied.

Embryotoxicity and Teratogenicity Study in Wistar Rats

Groups of 36 female rats were administered risperidone 0 (vehicle), 0.63, 2.5 or 10 mg/kg body weight/day by gavage from day 8 through day 18 of pregnancy. Twelve females per group were allowed to deliver naturally, followed by an evaluation of the second generation, whereas the others were sacrificed at the end of the pregnancy period following a Caesarean section. There was no drug-related mortality. Dose-related sedation was present at all dosage levels.

In the low- and medium-dosage groups no adverse effects on the litter were present. In the high dosage group, there was maternal toxicity (decreased weight gain) associated with decreased pup weight and slightly delayed ossification (reduced number of visible metatarsal bones). During the lactation period, pup weights were slightly increased and survival rates were normal. Risperidone was not teratogenic at the doses studied.

In the undosed second generation, physical and behavioural development was comparable between groups and no adverse effects on fertility or on other reproduction parameters were observed.

Placental transfer of risperidone occurs in rat pups. There are no adequate and well-controlled studies in pregnant women. However, there was one report of a case of agenesis of the corpus callosum in an infant exposed to risperidone *in utero*. The causal relationship to risperidone therapy is unknown (see **WARNINGS AND PRECAUTIONS, Special Populations**).

Embryotoxicity and Teratogenicity Study in New Zealand White Rabbits

Groups of 15 female rabbits were administered risperidone at 0 (vehicle), 0.31, 1.25 or 5 mg/kg/day by gavage from day 6 through day 18 of pregnancy. Maternal toxicity was evidenced in the high dosage group by the death of 3 dams and by reduced body weight gain. At the doses studied, no embryotoxicity or teratogenic effects were seen.

Perinatal and Postnatal Study in Wistar Rats

Groups of 24 female Wistar rats were administered risperidone orally through the diet, at approximately 0, 0.31, 1.25 or 5 mg/100 g food/day from day 16 of pregnancy through a 3-week lactation period. There was no drug-related mortality. Both body weight and food consumption

decreased at all dose levels during lactation in a dose-dependent way. Duration of gestation was normal in all groups.

The survival rate of pups was decreased in the high-dosed group with only 32% surviving. On day 4 of lactation, the body weight of pups in the high-dosed group was significantly less than that of controls.

<u>Perinatal and Postnatal Study in Wistar Rats (with Second Generation Evaluation)</u> Groups of 24 female Wistar rats were administered risperidone 0 (vehicle), 0.16, 0.63 or 2.5 mg/kg body weight/day by gavage from day 18 of pregnancy through a 3-week lactation period. All females were allowed to deliver naturally. No drug-related mortality was noted. Maternal adverse effects were evidenced by a small but significant increase in duration of gestation and by decreased food consumption and weight gain during lactation in the high-dosed dams.

An increased number of stillborn pups was observed in the high-dosed group and survival was reduced at all doses probably due to decreased nursing.

In the non-dosed second generation (F_1), 10 females/group were mated with males from the same group. Pups were delivered by Caesarean section. There were no adverse effects on fertility or on other reproductive parameters. Observation of pups of the F_2 generation indicated no abnormalities.

Two-Generation Reproduction Study

One hundred and ninety-two Wistar rats were divided into groups of 24 males and 24 females. Risperidone, at approximately 0, 0.16, 0.63 or 2.5 mg/100 g food/day was administered orally through the diet to males for 60 days prior to and during mating. Females were dosed for 14 days prior to mating (with equivalently dosed males), during pregnancy and lactation until weaning of the first generation. There was no dosing of the second generation. No drug-related mortalities occurred.

The cohabitation-mating interval increased with increasing dose levels. However, the duration of gestation was comparable between groups. Pregnancy and copulation indices decreased significantly in the high-dosed rats but all mated females became pregnant. During pregnancy, body weight gain decreased in the medium- and high-dosed females. Dosing during lactation resulted in a reduced body weight of the high-dosed dams. Teratogenic effects were not evidenced at any dose.

Litter data including litter size, weight at birth, weight gain, and survival rate were comparable between controls and low- and medium-dosed rats. In the high-dosed rats, birth weight and survival rate were slightly lowered. The latter was related to decreased nursing behaviour. After weaning, physical and behavioural development were unaffected.

In the non-dosed second generation, no relevant adverse effects on fertility or on other reproduction parameters were noted.

Juvenile Toxicity Studies in Rats and Dogs

In a toxicity study in juvenile rats treated with oral risperidone (0, 0.04, 0.16, 0.63 or 2.5/1.25 mg/kg/day), increased pup mortality and a delay in physical development was observed. In a 40-week study with juvenile dogs treated with oral risperidone (0, 0.31, 0.125 or 5 mg/kg/day), sexual maturation was delayed. Based on AUC, long bone growth was not affected in dogs at 3.6-times the maximum human oral exposure in adolescents (1.5 mg/day); while effects on long

bones and sexual maturation were observed at 15 times the maximum human oral exposure in adolescents.

Mutagenicity

Risperidone had no mutagenic effects when tested by the DNA-repair test in rat hepatocytes, the Ames reverse mutation test in *Salmonella typhimurium* and *Escherichia coli*, the mammalian cell gene mutation test in mouse lymphoma cells, the sex-linked recessive lethal test in *Drosophila melanogaster*, the chromosome aberration test in human lymphocytes and Chinese hamster lung cells, and the micronucleus test in the mouse bone marrow cells.

Carcinogenicity

Carcinogenicity Study in Albino Swiss Mice (18 months)

Four groups of 50 male and 50 female mice received risperidone orally through the diet, at doses of approximately 0, 0.63, 2.5 or 10 mg/kg body weight/day. A slightly increased mortality was present in medium- and high-dosed females. In female mice at all doses, body weight gain was increased.

Hematological (decreased erythrocytic parameters and an increase in platelets) and serum biochemical changes (decrease in glucose and increase in cholinesterase; and in females only increase in cholesterol, phospholipids, haptoglobin, total protein, calcium and albumin) were similar to those observed in rat chronic toxicity studies.

Organ weight changes included increases in liver, spleen and heart weight. The weight of gonads in both sexes and the weight of adrenals in females were decreased.

Gross and histopathological examination demonstrated an increased incidence of nonneoplastic, prolactin-dependent changes in the accessory sex glands (coagulating gland, seminal vesicle), pancreas, and pituitary gland in the medium- and high-dosed males. In females, at all doses, the changes involved increased (mammary gland, pituitary gland), or decreased (female genital tract) prolactin-dependent modifications.

Neoplastic changes: there was a positive trend for mammary adenocarcinomas and pituitary gland adenomas in females. Regarding prolactin-independent neoplasia, there was a positive trend for lung tumours in female animals (the incidence was within the range of historical controls).

Carcinogenicity Study in Wistar Rats (25 months)

Four groups of 50 male and 50 female rats received risperidone orally through the diet at doses of approximately 0, 0.63, 2.5 or 10 mg/100 g food/day. Mortality was increased in medium- and high-dosed males, and high-dosed females. In males at all doses and in mid- and high-dosed females, toxicity was expressed by decreased body weight gain, deterioration in general condition (males) and some changes in hematological and biochemical parameters. Organ weight changes included increased adrenal and decreased gonad weights.

Macroscopically, changes were seen in the mammary and pituitary gland, testes and uterus. Histopathological examination revealed prolactin-mediated non-neoplastic changes in the mammary gland, the pituitary gland and in the male and female genital tract at all doses, as well as renal pathology. Neoplastic changes included a dose-related increase in mammary gland adenocarcinoma in both males and females and an increase in pancreatic endocrine adenoma in males. Neoplasms of the female genital tract (vagina, cervix, uterus) were decreased.

17 SUPPORTING PRODUCT MONOGRAPHS

Not applicable.

READ THIS FOR SAFE AND EFFECTIVE USE OF YOUR MEDICINE

PATIENT MEDICATION INFORMATION

PrRISPERDAL®

risperidone tartrate oral solution

Read this carefully before you start taking **RISPERDAL**[®] and each time you get a refill. This leaflet is a summary and will not tell you everything about this drug. Talk to your healthcare professional about your medical condition and treatment and ask if there is any new information about **RISPERDAL**[®].

Serious Warnings and Precautions

Increased Risk of Death in Elderly People with Dementia. Medicines like RISPERDAL[®] can raise the risk of death in elderly people who have dementia.

What is RISPERDAL[®] used for?

RISPERDAL[®] is used in adults to treat the symptoms of schizophrenia and related psychotic disorders, as well as those of bipolar disorder.

RISPERDAL[®] may also be used for short-term treatment in severe dementia related to Alzheimer's disease, specifically to control aggression or psychotic symptoms when there is a risk of harm to self or others.

Not all people with these disorders have the same symptoms.

Some of the most common symptoms of schizophrenia and related psychotic disorders may include:

- hallucinations (seeing, feeling, hearing or smelling things that are not there)
- delusions (believing things that are not true)
- paranoia (not trusting others and feeling very suspicious)
- avoiding family and friends and wanting to be alone
- feeling depressed, anxious or tense

Some of the most common symptoms of bipolar mania may include:

- mania (being very over-active and over-excited, feeling invincible and powerful, having racing thoughts and overreaction, talking too loudly, quickly or more than usual, having poor judgment)
- depression (feeling sad, hopeless, helpless, tired, or sleeping a lot or not enough)

Some of the most common symptoms of severe dementia related to Alzheimer's disease may include:

- feeling agitated or aggressive
- hallucinations (seeing, feeling, hearing or smelling things that are not there)
- delusions (believing things that are not true)

How does RISPERDAL[®] work?

RISPERDAL[®] belongs to a group of medicines called antipsychotic drugs. Antipsychotic medications affect dopamine and serotonin (chemicals found in the brain) that allow for the communication between your nerve cells. Exactly how this medication works is not known. However, it seems that RISPERDAL[®] corrects the balance of dopamine and serotonin in your body.

What are the ingredients in RISPERDAL®?

Medicinal ingredients: risperidone

Non-medicinal ingredients: tartaric acid, benzoic acid, sodium hydroxide and purified water.

RISPERDAL[®] comes in the following dosage forms:

RISPERDAL[®] oral solution: 1 mg/mL.

Do not use **RISPERDAL**[®] if:

You or the person you are caring for has had an allergic reaction to:

- risperidone
- paliperidone (this is a compound resulting from the breakdown of risperidone in the body) or
- any of the other ingredients in RISPERDAL[®]

Signs of an allergic reaction include:

- itching
- skin rash
- swelling of the face, lips or tongue
- shortness of breath

To help avoid side effects and ensure proper use, talk to your healthcare professional before you take RISPERDAL[®]. Talk about any health conditions or problems you may have, including if you:

- are taking or planning to take any other medication (prescription, over-the-counter and natural health products)
 - o are taking paliperidone
- have had serious allergic reactions to other medications, including oral paliperidone or intramuscular injections of risperidone or paliperidone palmitate
 - have a history of:
 - o stroke
 - o mini-strokes
 - high cholesterol or
 - high blood pressure

Medicines like RISPERDAL[®] can raise the risk of stroke/mini-stroke in elderly people who have dementia.

- have or are at risk for diabetes or high blood sugar or a family history of diabetes
- are pregnant, think you may be pregnant or planning to become pregnant
- are breast-feeding or planning to breast-feed. RISPERDAL[®] can pass into your breast milk. You should not breast-feed while taking this medication.
- have or have had prolonged and/or painful erections
- have a history of:
 - heart problems
 - o any problems with the way your heart beats

- o congenital long QT syndrome
- are being treated for high blood pressure
- are taking any medications that affect how your heart beats
- are prone to hypotension (low blood pressure), have or have had heart disease treatment that makes you more likely to have low blood pressure or feeling dizzy or faint when you stand up from lying or sitting positions
- have or have ever had blackouts or seizures
- have or have had low white blood cell counts in your blood. Let your doctor know right away if you develop a fever or infection while being treated with RISPERDAL[®]
- have high levels of cholesterol or fats (triglycerides) in your blood
- have or have a history of, or are at risk of:
 - sleep apnea (a sleep disorder where your breathing is interrupted during sleep)
 - o sleep walking
 - sleep-related eating disorder
- have Parkinson's disease or dementia with Lewy bodies (DLB)
- have / had breast cancer
- have pituitary tumours
- drink alcoholic beverages or use drugs
- have a history of kidney problems
- have liver problems
- suffer from Alzheimer's disease
- are feeling thirsty and unwell
- exercise strenuously. This kind of medication may interfere with your body's ability to adjust to heat. You should avoid becoming overheated or dehydrated (for example with vigorous exercise or exposure to extreme heat) while taking RISPERDAL[®]
- are at risk for developing blood clots. Risk factors include:
 - o a family history of blood clots
 - o being over the age of 65
 - o smoking
 - o being overweight
 - o having a recent major surgery (such as hip or knee replacement)
 - o not being able to move due to air travel or other reasons
 - taking oral birth control ("The Pill")
- are planning to have an operation on the eye(s). During surgery to treat the cloudiness of the lens in your eye(s) (known as cataract surgery):
 - o the pupil (the black circle in the middle of your eye) may not increase in size as needed
 - the iris (the coloured part of the eye) may become floppy during surgery. This may lead to eye damage.

Tell your eye doctor you are taking this medicine.

Other warnings you should know about:

Elderly Patients with Dementia: Studies have shown that when RISPERDAL[®] is taken by itself or taken together with furosemide (a "water pill") by elderly patients who have dementia, it is linked to a higher rate of death.

- Tell your doctor if you are taking furosemide. This drug can be used to treat:
 - swelling of parts of the body caused by the build-up of too much fluid
 - some heart problems
 - high blood pressure

- In elderly patients with dementia, oral risperidone and other drugs that belong to the same group of drugs as RISPDERDAL[®] have also been linked to side effects that include:
 - o a sudden change in mental state
 - sudden weakness or numbness of the face, arms or legs, especially on one side of the body
 - o slurred speech
 - vision problems

If you have any of these symptoms, get medical help right away.

Dysphagia: Tell your doctor if you have difficulty swallowing food or have esophageal dysmotility (problems with your food pipe) as there is a risk of pneumonia caused by inhaling food or liquid that gets into your lungs.

Effects on newborns

You should not take RISPERDAL[®] while you are pregnant or if you are planning on becoming pregnant unless you have talked to your doctor about it.

If you took RISPERDAL[®] at any time while you were pregnant or if you took it before you became pregnant, the following symptoms may happen in your newborn baby:

- shaking
- stiffness in their muscles and/or weakness
- sleepiness
- agitation
- breathing problems
- difficulty feeding

Get medical help right away if your newborn baby has any of these symptoms.

In some cases, babies born to a mother who took risperidone while she was pregnant have had to be hospitalized after experiencing symptoms that were severe.

Driving and using machines: Do not drive or operate machinery until you know how you respond to RISPERDAL[®]. Some people experience drowsiness or blurred vision while taking RISPERDAL[®].

Falls: Feeling sleepy, a fall in blood pressure when you stand up from sitting or lying down, vision and speech problems have been reported with the use of antipsychotic drugs. This can lead to falls that may cause fractures or other fall related injuries. Certain medications, diseases or conditions can make this worse.

Weight gain: Weight gain has been seen in patients who are taking antipsychotic drugs. Your doctor may monitor your body weight when you are taking RISPERDAL[®].

Blood tests: Your doctor should do blood tests before you start taking RISPERDAL[®]. They will check your blood sugar levels, and for those with certain risk factors, the level of white blood cells in your blood. Your doctor should continue to do blood tests for as long as you are being treated with RISPERDAL[®].

The following serious or life-threatening side effects have been reported with the use of risperidone:

• Neuroleptic Malignant Syndrome (NMS):

- mental changes such as agitation, hallucinations, confusion, or other changes in mental status
- coordination problems, uncontrolled muscle spasms, or muscle twitching (overactive reflexes)
- o restlessness
- o racing or fast heartbeat, high or low blood pressure
- sweating or fever
- o nausea, vomiting, or diarrhea
- o stiff muscles
- Severe Skin Reactions: In very rare cases, skin reactions that can be serious or lifethreatening have been reported. This includes skin conditions such as Stevens-Johnson syndrome (SJS), toxic epidermal necrolysis (TEN) and drug reaction with eosinophilia and systemic symptoms (DRESS). The following symptoms may be related to these skin reactions:
 - Early warnings for patients:
 - o fever
 - o severe rash
 - swollen lymph glands
 - o flu-like feeling
 - blisters and peeling skin that may start in and around the mouth, nose, eyes, and genitals and spread to other areas of the body
 - Later developments:
 - yellow skin or eyes
 - shortness of breath
 - o dry cough
 - o chest pain or discomfort
 - o feeling thirsty
 - o urinating less often, less urine

Call your doctor **right away** if you start to have any of the following symptoms while taking RISPERDAL[®].

Tardive Dyskinesia (TD): RISPERDAL[®], like other antipsychotic medications, can cause potentially irreversible muscle twitching or unusual/abnormal movement of the face or tongue or other parts of your body.

Increase levels of prolactin: RISPERDAL[®] can raise your levels of a hormone called "prolactin". This is measured with a blood test. Symptoms may include:

- In men:
 - swelling in the breast
 - o difficulty in getting or maintaining an erection or other sexual dysfunction
- In women:
 - o discomfort in the breasts
 - leaking of milk from the breasts (even if not pregnant)

o missing your menstrual period or other problems with your cycle

If you have high levels of prolactin and a condition called hypogonadism you may be at an increased risk of breaking a bone due to osteroporosis. This occurs in both men and women.

Tell your healthcare professional about all the medicines you take, including any drugs, vitamins, minerals, natural supplements or alternative medicines. Some medicines, when they are taken together with risperidone, may increase or decrease the level of risperidone in your blood and your doctor may need to change the dose.

The following may interact with RISPERDAL®:

- DO NOT drink alcohol and only take medications prescribed by your doctor. Since RISPERDAL[®] works primarily in the brain, interference with other drugs that also work in the brain could occur.
- Dopamine agonists, e.g., levodopa (a drug used to treat Parkinson's disease), as these may decrease the effect of RISPERDAL[®]. Also, RISPERDAL[®] can affect how drugs used to treat Parkinson's disease work.
- Phenothiazines and some heart medications (e.g., medication for high blood pressure, antiarrhythmics, or beta-blockers), as these may interact with RISPERDAL[®] to cause your blood pressure to drop too low.
- RISPERDAL[®] should be used with caution when taking medications that may change the electrical activity of the heart (QT prolongation), such as but not restricted to: medicines for malaria, heart rhythm disorders, allergies, other antipsychotics, antidepressants, water tablets or other medicines affecting body salts (sodium, potassium, magnesium).
- Carbamazepine and topiramate (drugs used to treat seizures), as these may change the effect of RISPERDAL[®].
- PROZAC (fluoxetine), PAXIL (paroxetine) (antidepressants) and CLOZARIL (clozapine) (antipsychotic), as these may increase the level of RISPERDAL[®] in your blood.
- LASIX (furosemide): Studies in elderly patients with dementia have shown that taking RISPERDAL[®] with furosemide, a medicine which is sometimes used to treat high blood pressure, some heart problems, or to treat swelling of parts of the body caused by the build-up of too much fluid, is associated with an increased rate of death.
- Itraconazole and ketoconazole, medicines for treating fungal infections.
- Certain medicines used in the treatment of HIV/AIDS, such as NORVIR (ritonavir).
- Verapamil, a medicine used to treat high blood pressure and/or abnormal heart rhythm.
- Sertraline and fluvoxamine, medicines used to treat depression and other psychiatric disorders.
- Rifampicin, a medicine for treating some infections.

- RISPERDAL[®] should be used with caution with medicines that increase the activity of the central nervous system (psychostimulants such as methylphenidate).
- RISPERDAL[®] is not compatible with cola or tea.

How to take **RISPERDAL**[®]:

Take / give RISPERDAL[®] exactly as directed by your doctor. It is important that you keep taking / giving it even after the symptoms have improved or disappeared. DO NOT change or stop RISPERDAL[®] without talking to your doctor.

Usual adult dose:

- You may take / give RISPERDAL[®] together with meals or between meals. Once a regular dose has been established, the total amount can be taken once a day, or divided into two intakes, one in the morning and one in the evening.
- Try to take / give RISPERDAL[®] at the same time each day.
- Before taking / giving RISPERDAL[®], read the "<u>Directions for Use of RISPERDAL[®]</u>". Be sure to mix the exact dose of RISPERDAL[®] that the doctor has prescribed in 100 mL of one of the following beverages: water, coffee, orange juice or low-fat milk; DO NOT MIX it in cola or tea.
- The doctor has decided on the best dose for you. Your dose may be increased or decreased depending on:
 - o other health conditions you may have
 - how you respond to the medication
- DO NOT give RISPERDAL[®] to anyone else.

Directions for Use of RISPERDAL®

To open the bottle and use the pipette:

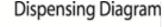




Fig. 1: The bottle comes with a child-proof cap

To open:

- Push the plastic screw cap down while turning it to the left (counter-clockwise).
- Remove the unscrewed cap.

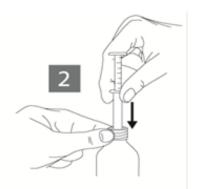


Fig. 2: Insert the pipette into the bottle.



Fig. 3: While holding the bottom ring, pull the top ring up to the mark that corresponds to the number of millilitres or milligrams you need to give.

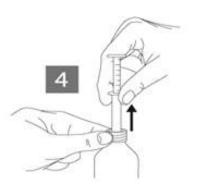


Fig. 4:

- While holding the bottom ring, remove the entire pipette from the bottle.
- Empty the contents of the pipette into at least 100 mL (3- 4 ounces) of any non-alcoholic drink (see list below) by pushing the upper ring down.
- Stir the mixture well before taking it.

RISPERDAL[®] can be mixed with the following:

- water
- coffee
- orange juice
- low-fat milk

Do not mix it with:

- cola
- tea

Close the bottle and rinse the pipette with some water.

Overdose:

If you think you have taken too much RISPERDAL[®], contact your healthcare professional, hospital emergency department or regional poison control centre immediately, even if there are no symptoms.

Patients who have been given too much risperidone may experience the following symptoms:

- reduced consciousness
- sleepiness
- excessive trembling
- excessive muscle stiffness
- fast beating heart
- irregular heartbeat or other symptoms of an irregular heartbeat, such as lightheadedness or fainting
- dizziness or lightheadedness when standing up
- headache or confusion
- muscle cramps or feeling weak

Cases of abnormal electrical conduction in the heart (QT prolongation) and seizures (fits) have been reported.

Missed Dose:

If you miss a dose, try not to miss any more. DO NOT TAKE/GIVE TWO DOSES AT ONCE.

What are possible side effects from using RISPERDAL[®]?

These are not all the possible side effects you may feel when taking RISPERDAL[®]. If you experience any side effects not listed here, contact your healthcare professional.

Side effects include:

- trouble falling or staying asleep
- tremor (shaking)
- slowness of movement and muscle stiffness or spasm
- increased saliva
- drooling
- headache
- pneumonia

- infections of eye
- infections of ear
- urinary tract infection
- common cold symptoms
- depression
- anxiety
- dizziness
- uncontrollable movements of the face or body, rigid muscles
- a sensation of tingling, prickling, or numbness of skin
- blurred vision
- faster heart rate
- high blood pressure
- stomach ache
- nausea and vomiting,
- constipation
- diarrhea
- indigestion
- dry mouth
- loss of urine
- swelling of the body, arms or legs
- lack of energy
- fatigue
- anemia
- high levels of cholesterol or fats (triglycerides) in the blood
- weight loss
- loss of appetite
- being over-active and over-excited, sometimes with delusions (believing things that are not true) or hallucinations (seeing, feeling, hearing or smelling things that are not there)
- feeling restlessness
- concentration difficulties
- nightmares
- itching
- flushing
- muscle weakness
- infection of the breathing passages
- bladder infection
- infection of the skin
- fungal infection of the nails
- crackly lung sounds
- wheezing
- breathing passage disorder
- chills
- vaginal discharge
- joint swelling or stiffness
- ringing in your ears
- sensation of spinning (vertigo)
- being unresponsive to what is going on around you
- difficulty with your voice

- changes in taste
- difficult or painful urination
- bowel incontinence
- gas
- stomach or intestinal infection
- low blood pressure (sudden dizziness or lightheadedness may occur if you rise rapidly after having been sitting or lying for a long time)
- heartbeat irregularities
- changes in body temperature
- low blood sugar, diabetes or worsening of diabetes
 - high blood sugar has been reported; see your doctor if you experience symptoms such as excessive thirst or urination
- chapped lips
- eye rolling
- glaucoma (increased pressure within the eyeball)
- eyelid margin crusting
- swollen tongue
- coldness in arms and legs
- lack of bowel muscle movement that causes blockage may occur very rarely
- nervousness

Serious side effects and what to do about them				
Ormanham / offerst	Talk to your health	Stop taking drug and get immediate medical help		
Symptom / effect	Only if severe In all cases			
COMMON Skin rash on its own		✓		
Dystonia : twisting movements that you cannot control, and can affect posture or the face, including eyes, mouth, tongue or jaw		~		
UNCOMMON Seizure (fits): loss of consciousness with uncontrollable shaking			~	
Leukopenia / Neutropenia (decreased white blood cells): infections, fatigue, fever, aches, pains and flu-like symptoms			~	
Tardive Dyskinesia: muscle twitching or unusual/abnormal movements of the face or tongue or other parts of your body		✓		

Severe allergic reactions: fever, difficulty swallowing or breathing, shortness of breath; drop in blood pressure; feeling sick to your stomach and throwing up; hives or rash; swelling of the face, lips, tongue or throat		*
Strokes: sudden numbness or weakness of your arm, leg or face, especially if only on one side of the body; sudden confusion, difficulty speaking or understanding others; sudden difficulty in walking or loss of balance or coordination; suddenly feeling dizzy or sudden severe headache with no known cause		*
Dysphagia: difficulty swallowing that can cause food or liquid to get into your lungs	✓	
RARE Rhabdomyolysis (breakdown of damaged muscle): muscle tenderness, weakness, red-brown (tea-coloured) urine		*
Blood clots: swelling, pain and redness in an arm or leg that can be warm to touch. You may develop sudden chest pain, difficulty breathing and heart palpitations.		✓
A state of confusion, reduced consciousness, high fever, or pronounced muscle stiffness		✓
Pancreatitis (inflammation of the pancreas): severe upper abdominal pain, fever, rapid pulse, nausea, vomiting, tenderness when touching the abdomen		*
Jaundice: yellowing of the skin and eyes, dark urine		✓
VERY RARE Life-threatening complications of uncontrolled diabetes, such as shortness of breath, confusion and loss of consciousness		*
Marked changes in body temperature (generally as a result of several factors together including extreme heat or cold)		*

Priapism: long-lasting (greater than 4 hours in duration) and painful erection of the penis		✓
Catatonia: unable to move or respond while awake	✓	
Neuroleptic Malignant Syndrome (NMS): pronounced muscle stiffness or inflexibility with high fever, rapid or irregular heartbeat, sweating, state of confusion or reduced consciousness		✓
Severe skin reactions: fever, severe rash, swollen lymph glands, flu-like feeling, blisters and peeling skin that may start in and around the mouth, nose, eyes and genitals and spread to other areas of the body, yellow skin or eyes, shortness of breath, dry cough, chest pain or discomfort, feeling thirsty, urinating less often, less urine		✓

If you have a troublesome symptom or side effect that is not listed here or becomes bad enough to interfere with your daily activities, talk to your healthcare professional.

Reporting Side Effects

You can report any suspected side effects associated with the use of health products to Health Canada by:

- Visiting the Web page on Adverse Reaction Reporting (https://www.canada.ca/en/health-canada/services/drugs-health-products/medeffectcanada/adverse-reaction-reporting) for information on how to report online, by mail or by fax; or
- Calling toll-free at 1-866-234-2345.

NOTE: Contact your health professional if you need information about how to manage your side effects. The Canada Vigilance Program does not provide medical advice.

Storage:

Store RISPERDAL[®] between 15 – 30°C in its original package, protect from light and freezing.

Keep RISPERDAL[®] out of the sight and reach of children.

The expiry date for RISPERDAL[®] is printed on the package. Do not use the medicine after this date.

If you want more information about RISPERDAL®:

- Talk to your healthcare professional
- Find the full product monograph that is prepared for healthcare professionals and includes this Patient Medication Information by visiting the Health Canada website (https://health-products.canada.ca/dpd-bdpp/index-eng.jsp); the manufacturer's website (www.janssen.com/canada), or by calling Janssen Inc. at: 1-800-567-3331 or 1-800-387-8781.

This leaflet was prepared by Janssen Inc. Toronto, Ontario M3C 1L9

All trademarks used under license. All other third party trademarks are trademarks of their respective owners.

Last revised: December 17, 2020